Exceptional Points in Random-Defect Phonon Lasers

H. Lü, ^{1,2,6} S. K. Özdemir, ^{3,†} L.-M. Kuang, ¹ Franco Nori, ^{4,5,‡} and H. Jing ^{1,*}

¹Key Laboratory of Low-Dimensional Quantum Structures and Quantum Control of Ministry of Education, Department of Physics and Synergetic Innovation Center for Quantum Effects and Applications, Hunan Normal University, Changsha 410081, China

²Key Laboratory for Quantum Optics, Shanghai Institute of Optics and Fine Mechanics, Chinese Academy of Sciences, Shanghai 201800, China

³Department of Engineering Science and Mechanics, The Pennsylvania State University, University Park, Pennsylvania 16802, USA

⁴CEMS, RIKEN, Saitama 351-0198, Japan

⁵Physics Department, The University of Michigan, Ann Arbor, Michigan 48109-1040, USA ⁶University of Chinese Academy of Sciences, Beijing 100049, China (Received 20 April 2017; revised manuscript received 12 September 2017; published 27 October 2017)

Intrinsic defects in optomechanical devices are generally viewed to be detrimental for achieving coherent amplification of phonons, and great care has thus been exercised in fabricating devices and materials with no (or a minimal number of) defects. Contrary to this view, here we show that, by surpassing an exceptional point (EP), both the mechanical gain and the phonon number can be enhanced despite increasing defect losses. This counterintuitive effect, well described by an effective non-Hermitian phonon-defect model, provides a mechanical analog of the loss-induced purely optical lasing. This opens the way to operating random-defect phonon devices at EPs.

DOI: 10.1103/PhysRevApplied.8.044020

I. INTRODUCTION

Advances in cavity optomechanics (COM) in the past decade have led to many practical applications, such as ultrasensitive motion sensors, quantum transducers, and low-noise phonon devices [1,2]. The phonon analog of an optical laser was also achieved in COM [3]. Compared to phonon lasers in, e.g., cold ions, superlattices, or electromechanical systems [4–6], COM-based devices feature a continuously tunable gain spectrum to selectively amplify phonon modes, from radio frequency to microwave rates, with an ultralow threshold [3,7]. This system provides a powerful tool to study quantum acoustic effects, e.g., two-mode correlations [8], sub-Poissonian distributions [9], and squeezing [10–12], which are useful in enhancing the performance of phonon devices in acoustic sensing, imaging, or switching [13–19].

Very recently, COM devices with balanced gain and loss have also attracted growing interest [20–28]. The gain is provided by doping active materials, e.g., rare-earth ions or dyes, into the resonator [20]. Such systems exhibit non-Hermitian degeneracies known as exceptional points (EPs), where both the eigenvalues and the corresponding eigenfrequencies of the system coalesce. Approaching an EP drastically affects the dynamics of a physical system, leading to many unconventional effects, e.g., loss-induced

coherence [29,30], invisible sensing [31–33], and chiral-mode switch [34]. Alternative EP physics has also been explored experimentally in acoustic [35], electronic [36], and atomic systems [37], as well as in a COM device [38], opening up the way to phononic engineering at EPs.

In this work, we study the emergence of an EP in COM. The EP arises in the phonon-lasing regime by tuning the loss of intrinsic two-level-system (TLS) defects naturally existing in amorphous materials used in the fabrication of COM devices [39–51]. In a COM system, the role of TLS defects has already been studied in the phonon-cooling regime [52], but it has been neglected thus far in the phonon-lasing regime. Counterintuitively, we find that, in the phonon-lasing regime, increasing the defect loss leads to the enhancement of both the mechanical gain and the emitted phonon number. Unlike similar optical lossinduced effects [29,30,51], our work provides a route for achieving an EP-enhanced phonon laser without any optical gain. In view of rapid advances in phonon devices [13], EP optics, and COM with defects [51-53], our findings hold the promise of being observed in practical phonon-laser systems with intrinsic defects.

TLS defects can couple to different modes of a system via different mechanisms, e.g., to superconducting qubits [47–50] via electric dipole moments and to phonons via strain forces [40–42]. For many years, TLS defects were considered a main source of loss and decoherence, and as such, techniques have been developed to decrease the number of defects [40–47]. However, recent studies have shown that they can play useful roles in, e.g., TLS quantum

jinghui73@gmail.com

sko9@psu.edu

[‡]fnori@riken.jp

memory [48,49], circuit control [50], and optical lasing [51]. In COM systems, a strong TLS-phonon coupling, well described by a Jaynes-Cummings-like model, was utilized to achieve phonon cooling [52,53]. Here, we show that phonon lasing can be enhanced by steering lossy defects [42,45], instead of using any additional loss-compensation technique via gain materials. Our work provides a scheme to realize loss-induced phonon lasing in COM systems and to use it for steering phonon devices. The critical point, observed for our full Hermitian system, coincides well with an EP emerging in an effective non-Hermitian TLS-phonon system. Despite its similarity to the loss-induced revival of an optical laser [30], both the underlying coupling and the critical condition for our COM system, as shown here, are clearly different.

II. MODEL AND SOLUTIONS

We consider two whispering-gallery-mode resonators (having the same resonance frequency ω_c and loss rate γ ; see Fig. 1), one of which supports a radially symmetric mechanical breathing mode with effective mass m, frequency ω_m , and damping rate γ_m . The resonators are made of silica, silicon, or silicon nitride that has intrinsic or artificially doped TLS defects, which can be coupled to the phonon mode via mechanical strain [46,52,53].

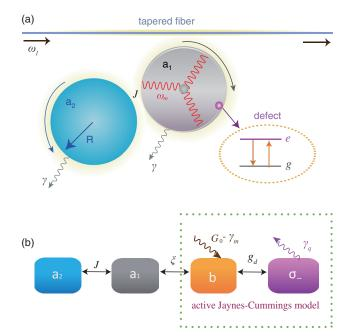


FIG. 1. Schematic illustrations of the random-defect phonon laser. (a) The top resonator, coupled to a tapered fiber, supports a mechanical mode b [3] and contains a defect-induced TLS. (b) The optical mode a_1 , which is coupled to mode a_2 with strength J, interacts with b, which, in turn, is coupled to the TLS with the strength g_d . The TLS decay rate is denoted by γ_q , and $\gamma_m' = \gamma_m - G_0$ is the effective mechanical damping rate, while G_0 is the mechanical gain.

The strength of the coupling between the TLS and the mechanical mode, derived from linear elastic solid theory [52], is given as

$$g_d \approx \frac{D_T}{\hbar} \frac{\Delta_0}{\omega_q} S_{\text{zpf}}, \qquad S_{\text{zpf}} = \sqrt{\frac{\hbar \omega_m}{2YV_m}},$$
 (1)

where $\omega_q = \sqrt{\Delta_0^2 + \Delta_a^2}$ is the tunable energy difference of the excited and ground states of the TLS [42,46], Δ_0 is the tunnel splitting frequency, Δ_a is the asymmetry frequency, $S_{\rm zpf}$ is the zero-point strain-field fluctuation [43,52], Y is the Young's modulus, and V_m is the mechanical mode volume determined by tensorial strain profiles [52]. Note that the mechanical deformation potential D_T can be measured experimentally [43], and Δ_a —and thus ω_q or g_d —can be tuned using external microwave or electric fields [51]. $\delta\omega_q/2\pi \sim 1$ MHz is achievable with a moderate field of about 10³ V/m, allowing a TLS-phonon coupling which is strong enough to exceed γ [43,45]. The TLSphonon coupling g_d is strong enough to exceed γ [52]. In addition, as shown in Ref. [52], the typical number N_T of TLSs that can couple resonantly to a phonon mode, i.e., those within the bandwidth g_d around ω_m , is estimated at $N_T \lesssim 1$ or $N_T \ll 1$, which can be further tuned by, e.g., shifting an off-resonant TLS into resonance with the considered phonon mode [52].

In the rotating frame at the pump frequency ω_l , the Hamiltonian of the defect-COM system can be written at the simplest level as $H=H_0+H_{\rm int}+H_{\rm dr}$, with

$$\begin{split} H_0 &= -\Delta (a_1^{\dagger} a_1 + a_2^{\dagger} a_2) + \omega_m b^{\dagger} b + \frac{\omega_q}{2} \sigma_z, \\ H_{\text{int}} &= J (a_1^{\dagger} a_2 + a_2^{\dagger} a_1) - \xi a_1^{\dagger} a_1 x + g_d (b^{\dagger} \sigma_- + \sigma_+ b), \end{split} \tag{2}$$

and

$$H_{\rm dr}=i(\varepsilon_l a_1^{\dagger}-\varepsilon_l^* a_1),$$

where a_1 , a_2 , and b denote the annihilation operators of the optical modes or the mechanical mode, $x = x_0(b^{\dagger} + b)$ is the mechanical displacement operator,

$$\Delta \equiv \omega_l - \omega_c$$

denotes the detuning between the pump laser and the cavity resonance, $\xi = \omega_c/R$ is the COM coupling strength, R is the resonator radius, $x_0 = (1/2m\omega_m)^{1/2}$, while σ_z , σ_- , and σ_+ are the Pauli operators of the TLS defined as

$$\sigma_z = |e\rangle\langle e| - |g\rangle\langle g|, \qquad \sigma_- = |g\rangle\langle e|, \qquad \sigma_+ = |e\rangle\langle g|.$$

The pump field amplitude is given by

$$\varepsilon_l = (2P_l \gamma / \hbar \omega_l)^{1/2}$$

where P_l is the pump power. The Jaynes-Cummings-like model describes the strain-induced TLS-COM coupling, all details of theoretical derivations of which can be found in previous works on the defect-assisted COM, based on a linear elastic solid-state theory [46,52,53]. The parameter values used in our numerical simulations satisfy the validity condition

$$g_d \ll \omega_q \approx \omega_m$$

of this effective model [52].

A. Supermode picture

To derive the Hamiltonian in the optical supermode picture, we define the operator $a_{\pm}=(a_1\pm a_2)/\sqrt{2}$, which transforms H_0 and $H_{\rm dr}$ into

$$\mathcal{H}_{0} = \omega_{+} a_{+}^{\dagger} a_{+} + \omega_{-} a_{-}^{\dagger} a_{-} + \omega_{m} b^{\dagger} b + \frac{\omega_{q}}{2} \sigma_{z},$$

$$\mathcal{H}_{dr} = \frac{i}{\sqrt{2}} [\varepsilon_{l} (a_{+}^{\dagger} + a_{-}^{\dagger}) - \text{H.c.}],$$
(3)

with $\omega_{+} = -\Delta \pm J$. Similarly, $H_{\rm int}$ becomes

$$\mathcal{H}_{\text{int}} = -\frac{\xi x_0}{2} [(a_+^{\dagger} a_+ + a_-^{\dagger} a_-) - (a_+^{\dagger} a_- + \text{H.c.})(b^{\dagger} + b)] + g_d(b^{\dagger} \sigma_- + \sigma_+ b). \tag{4}$$

In the rotating frame with respect to \mathcal{H}_0 , we have

$$\mathcal{H}_{\text{int}} = -\frac{\xi x_0}{2} \left(a_+^{\dagger} a_- b e^{i(2J - \omega_m)t} + \text{H.c.} \right)$$

$$-\frac{\xi x_0}{2} \left(a_+^{\dagger} a_- b^{\dagger} e^{i(2J + \omega_m)t} + \text{H.c.} \right)$$

$$+\frac{\xi x_0}{2} \left(a_+^{\dagger} a_+ + a_-^{\dagger} a_- \right) \left(b^{\dagger} e^{i\omega_m t} + \text{H.c.} \right)$$

$$+g_d (b^{\dagger} \sigma_- e^{i(\omega_m - \omega_q)t} + \text{H.c.} \right). \tag{5}$$

Considering the rotating-wave approximation

$$2J + \omega_m, \omega_m \gg |2J - \omega_m|, |\omega_a - \omega_m|,$$

we have

$$\mathcal{H}_{\text{int}} = -\frac{\xi x_0}{2} (a_+^{\dagger} a_- b + b^{\dagger} a_+ a_-^{\dagger}) + g_d (b^{\dagger} \sigma_- + \sigma_+ b). \quad (6)$$

The first term describes the phonon-mediated transition between optical supermodes, and the second term describes the coupling between the phonon and the TLS defect. Thus, in the supermode picture, the optomechanical coupling is transformed into an effective coupling describing defect-assisted phonon lasing. The TLS can be excited by absorbing a phonon generated from the transition between

the upper optical supermode and the lower one, and as such it can strongly modify the behavior of the phonon lasing.

The Heisenberg equations of motion of the system can then be written as

$$\begin{split} \dot{a}_{+} &= (-i\omega_{+} - \gamma)a_{+} + \frac{i\xi x_{0}}{2}a_{-}b + \frac{\varepsilon_{l}}{\sqrt{2}} + \sqrt{\gamma}a_{\mathrm{in}}, \\ \dot{a}_{-} &= (-i\omega_{-} - \gamma)a_{-} + \frac{i\xi x_{0}}{2}a_{+}b^{\dagger} + \frac{\varepsilon_{l}}{\sqrt{2}} + \sqrt{\gamma}a_{\mathrm{in}}, \\ \dot{b} &= (-i\omega_{m} - \gamma_{m})b + \frac{i\xi x_{0}}{2}a_{+}^{\dagger}a_{-} - ig_{d}\sigma_{-} + \sqrt{2\gamma_{m}}b_{\mathrm{in}}, \\ \dot{\sigma}_{-} &= (-i\omega_{q} - \gamma_{q})\sigma_{-} + ig_{d}b\sigma_{z} + \sqrt{2\gamma_{q}}\Gamma_{-}, \\ \dot{\sigma}_{z} &= -2\gamma_{q}(\sigma_{z} + 1) - 2ig_{d}(\sigma_{+}b - b^{\dagger}\sigma_{-}) + \sqrt{2\gamma_{q}}\Gamma_{z}. \end{split}$$
 (7

Here, $a_{\rm in}$, $b_{\rm in}$, Γ_- , and Γ_z denote environmental noises corresponding to the operators a, b, σ_- , and σ_z . We assume that the mean values of these noise operators are zero, i.e.,

$$\langle a_{\rm in} \rangle = \langle b_{\rm in} \rangle = \langle \Gamma_{-} \rangle = \langle \Gamma_{z} \rangle = 0.$$

The fluctuations are small and we neglect the noise operators in our numerical calculations. Then, the defect-assisted mechanical gain and the threshold power of the phonon lasing can be obtained.

In the supermode picture, a crucial term describing the phonon-lasing process can be resonantly chosen from the Hamiltonian, under the rotating-wave approximation [3,54] (for $J \sim \omega_m/2$, $\omega_q \sim \omega_m$). The resonance $\omega_m = \omega_q$ can be achieved by using a moderate field of about 10^3 V/m, allowing a shift of $\delta \omega_q/2\pi \sim 1$ MHz [43,45,52]. With the supermode operators $p = a_-^\dagger a_+$, $a_\pm = (a_1 \pm a_2)/\sqrt{2}$, the reduced interaction Hamiltonian is given by

$$\mathcal{H}_{\text{int}} = -\frac{\xi x_0}{2} (p^{\dagger} b + b^{\dagger} p) + g_d (b^{\dagger} \sigma_- + \sigma_+ b). \quad (8)$$

The resulting Heisenberg equations of motion are

$$\dot{p} = (-2iJ - 2\gamma)p - \frac{i\xi x_0}{2}\delta nb + \frac{1}{\sqrt{2}}(\varepsilon_l^* a_+ + \varepsilon_l a_-^{\dagger}),$$

$$\dot{b} = (-i\omega_m - \gamma_m)b + \frac{i\xi x_0}{2}p - ig_d \sigma_-,$$

$$\dot{\sigma}_- = (-i\omega_q - \gamma_q)\sigma_- + ig_d b\sigma_z,$$

$$\dot{\sigma}_z = -2\gamma_q(\sigma_z + 1) - 2ig_d(\sigma_+ b - b^{\dagger}\sigma_-),$$
(9)

where $p=a_-^\dagger a_+$, and $\delta n=a_+^\dagger a_+-a_-^\dagger a_-$ denotes the population inversion. The noise terms are negligible with a strong driving field. The steady-state values of the system can be obtained by setting $\partial p/\partial t=0, \partial \sigma_-/\partial t=0$, and $\partial a_\pm/\partial t=0$, with $\gamma,\gamma_q\gg\gamma_m$, which leads to

$$p = \frac{1}{i(2J - \omega_m) + 2\gamma} \left(\frac{1}{\sqrt{2}} (\varepsilon_l^* a_+ + \varepsilon_l a_-^{\dagger}) - \frac{i\xi x_0}{2} \delta n b \right),$$

$$\sigma_- = -\frac{g_d(\omega_q - \omega_m) + ig_d \gamma_q}{\gamma_q^2 + (\omega_q - \omega_m)^2 + 2g_d^2 n_b} b,$$

$$a_+ = \frac{\varepsilon_l (2i\omega_- + 2\gamma + i\xi x_0 b)}{2\sqrt{2}\alpha - i4\sqrt{2}\gamma \Delta},$$

$$a_- = \frac{\varepsilon_l (2i\omega_+ + 2\gamma + i\xi x_0 b^{\dagger})}{2\sqrt{2}\alpha - i4\sqrt{2}\gamma \Delta},$$
(10)

where n_b denotes the expectation value of the phonon number and

$$\omega_{\pm} = -\Delta \pm J, \qquad \alpha = J^2 + \gamma^2 - \Delta^2 + \frac{\xi^2 x_0^2}{4} n_b.$$

Substituting these values into the equation of the mechanical mode results in

$$\dot{b} = (-i\omega_m + i\omega' + G - \gamma_m)b + C,\tag{11}$$

where

$$\begin{split} \omega' &= \frac{g_d^2(\omega_q - \omega_m)}{\gamma_q^2 + (\omega_q - \omega_m)^2 + 2g_d^2 n_b} - \frac{\xi^2 x_0^2 (2J - \omega_m)}{16\gamma^2 + 4(2J - \omega_m)^2} \\ &- \frac{\xi^2 x_0^2 \Delta |\varepsilon_l|^2}{[2(2J - \omega_m)^2 + 8\gamma^2](\alpha^2 + 4\Delta^2 \gamma^2)}, \\ C &= \frac{i|\varepsilon_l|^2 \xi x_0}{2i(2J - \omega_m) + 4\gamma} \frac{(\gamma - iJ)\alpha + 2\Delta^2 \gamma}{\alpha^2 + 4\Delta^2 \gamma^2}, \end{split}$$

and

$$\alpha = J^2 + \gamma^2 - \Delta^2 + \xi^2 x_0^2 n_b / 4.$$

The mechanical gain is then $G = G_0 + G_d$, with

$$G_{0} = \frac{\xi^{2} x_{0}^{2} \gamma}{2(2J - \omega_{m})^{2} + 8\gamma^{2}} \left(\delta n - \frac{\Delta(2J - \omega_{m}) |\varepsilon_{l}|^{2}}{\alpha^{2} + 4\Delta^{2} \gamma^{2}} \right),$$

$$G_{d} = -\frac{g_{d}^{2} \gamma_{q}}{\gamma_{q}^{2} + (\omega_{q} - \omega_{m})^{2} + 2g_{d}^{2} n_{b}}.$$
(12)

The role of lossy defects in mechanical amplification, described by G_d , has not been reported previously. From the condition $G = \gamma_m$ and $P_{\rm th} \approx \hbar(\omega_c + J)\gamma \delta n$ [3], the threshold power

$$P_{\text{th}} = P_{\text{th }0} + P_{\text{th }d}$$

is found as

$$P_{\text{th,0}} = \frac{2\hbar [(2J - \omega_m)^2 + 4\gamma^2](\omega_c + J)\gamma_m}{(\xi x_0)^2} + \frac{\hbar \Delta (2J - \omega_m)(\omega_c + J)|\varepsilon_l|^2}{\lambda^2 + 4\Delta^2 \gamma^2},$$

$$P_{\text{th,d}} = \frac{2\hbar g_d^2 \gamma_q(\omega_c + J)[(2J - \omega_m)^2 + 4\gamma^2]}{\xi^2 x_0^2 [\gamma_q^2 + (\omega_m - \omega_q)^2 + 2g_d^2 n_b]}. \quad (13)$$

Clearly, the presence of defects strongly alters G and $P_{\rm th}$, even when $\Delta=0$. In the following, we first present the full numerical results and then, to understand the observed counterintuitive effect, we introduce a reduced non-Hermitian TLS-phonon model. A comparative analysis of the full and reduced models then helps us to establish the relation between the turning points of the former with the EPs emerging in the latter.

III. NUMERICAL RESULTS AND DISCUSSIONS

A. The full system: Numerical results

Figure 2(a) shows the mechanical gain, G_0 and G, as a function of the optical detuning Δ , using experimentally accessible values [3,20], i.e., $R=34.5~\mu\text{m}$, m=50~ng, $\omega_c=193~\text{THz}$, $\omega_m=2\pi\times23.4~\text{MHz}$, $\gamma=6.43~\text{MHz}$, and $\gamma_m=0.24~\text{MHz}$. In the cooling regime (with $\Delta<0$), G is negative and can be enhanced by defects [52]. In the lasing regime (with $\Delta>0$), the positive G is also strongly affected by defects. Note that the simplified condition $\gamma_q/\gamma=1$ used in Fig. 2(a) is experimentally accessible since γ_q is typically 0.1–5 MHz [55] and can be further enhanced by using external fields (or amorphous oxide layers) [46]. Clearly, the defect-induced reduction in G is minimized at $\Delta/\omega_m\sim0.5$, and, as Fig. 3(a) shows, the maximum phonon lasing occurs at $\Delta/\omega_m\sim0.5$, $J/\omega_m\sim0.5$.

We stress that the TLS defects naturally and inevitably exist in all solid-state materials and introduce detrimental losses in optomechanical systems. Therefore, the ideal mechanical gain (in the absence of any defect) G_0 can never be achieved in a practical device. In order to obtain $G \rightarrow G_0$, the intuitive way is to minimize, if not eliminate, the detrimental effects of TLS defects by preparing better and purer materials with no or a minimal number of defects. In contrast to this view, we find that this target can also be achieved by increasing the losses induced by TLS defects (e.g., by controlling the dissipation of existing defects or by introducing more defects that are coupled to the mechanical mode). As shown in Fig. 2(b), a turning point appears for G as the TLS loss is increased: G first decreases with increasing TLS loss, until a critical value of γ_q . When this value is exceeded, more loss leads to an increasing mechanical gain, tending to the limit value G_0 , as we have numerically confirmed. Consequently, the phononlasing threshold power $P_{\rm th}$ first increases and then decreases again with more loss, as shown in Fig. 3(b).

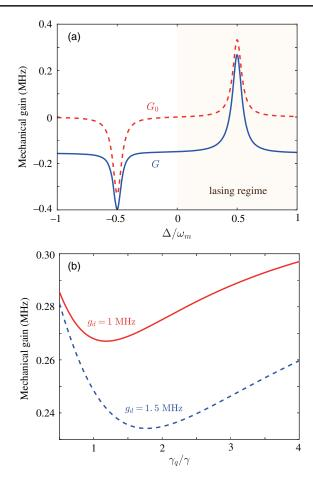


FIG. 2. (a) The mechanical gains G_0 (without defect) and G (with defect) as a function of the optical detuning Δ . (b) G as a function of the defect loss γ_q . Here, for simplicity, we use $\gamma_q/\gamma=1$, $g_d=1$ MHz in (a), $\Delta=0.5\omega_m$ in (b), and $J=0.5\omega_m$ and $P_I=10~\mu{\rm W}$ in both (a) and (b).

This counterintuitive effect, emerging *only* in the mechanical-amplifying regime, has not been reported previously. Despite the similarity to a loss-induced purely opticallasing revival [29,30], the underlying coupling and the critical condition of our hybrid COM system are clearly different.

B. Active Jaynes-Cummings model

To intuitively understand the turning-point feature, as numerically revealed above, we resort to a reduced model with only the *active* phonon mode and the lossy defects, i.e.,

$$\mathcal{H}_{\text{eff}} = (\omega_m - i\gamma_m')b^{\dagger}b + (\omega_q - i\gamma_q)\sigma_+\sigma_- + q_d(b^{\dagger}\sigma_+ + \sigma_-b),$$

with the effective damping

$$\gamma_m' = \gamma_m - G_0.$$

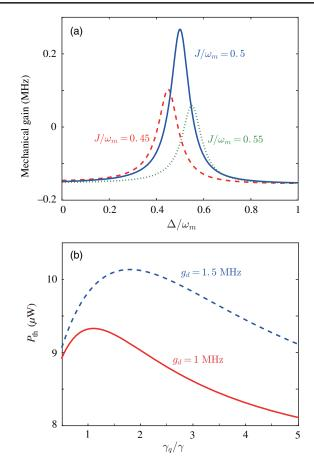


FIG. 3. (a) Mechanical gain G in a defect-assisted phonon laser versus the pump-cavity detuning Δ . (b) The threshold power $P_{\rm th}$ of the defect-assisted phonon laser versus the TLS decay rate γ_q . The parameters used here are (a) $\gamma_q = \gamma$, $g_d = 1$ MHz and (b) $J = 0.5\omega_m$, $\Delta = 0.5\omega_m$. We choose $\omega_q = \omega_m$ and $P_l = 10~\mu{\rm W}$ in both (a) and (b).

We note that, in a recent experiment [37], a similar route was adopted for achieving a non-Hermitian atomic system, where, by starting with a Hermitian Hamiltonian describing full atom-light interactions, an effective non-Hermitian model was deduced for atomic excitations (see also Ref. [56]). Choosing two basis states, $|n_b, g\rangle$ and $|n_b - 1, e\rangle$, to diagonalize \mathcal{H}_{eff} leads us to the eigenvalues

$$E_{\pm} = \left(n_b - \frac{1}{2}\right)\omega_m + \frac{\omega_q}{2} - \frac{i}{2}\left[(2n_b - 1)\gamma'_m + \gamma_q\right] \\ \pm \frac{1}{2}\sqrt{4n_bg_d^2 + \left[\omega_q - \omega_m - i(\gamma_q - \gamma'_m)\right]^2}.$$
 (14)

The supermode spectrum of these eigenvalues is shown in Figs. 4(a) and 4(b), where an EP is seen at the position close to the turning points in Figs. 2(b) and 3(b). This EP, labeled with the critical value $\gamma_q^{\rm EP}$, characterizes the transition between two distinct phases of the hybrid TLS-phonon system [30,57–60].

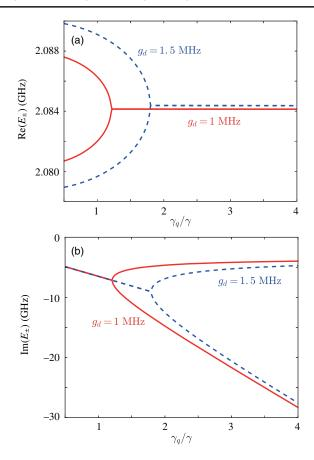


FIG. 4. Supermode spectrum of the reduced system, i.e., the (a) real and (b) imaginary parts of the eigenvalues of $\mathcal{H}_{\rm eff}$, with the experimentally accessible values of the tunable parameters $J=0.5\omega_m,\ \gamma_q/\gamma=1,\ {\rm and}\ P_l=7\ \mu{\rm W}$ (the threshold value as measured in the experiment [3]).

- (i) For $\gamma_q \leq \gamma_q^{\rm EP}$, the supermodes are almost equally distributed between the phonons and the defects, and the active phonon mode partially or completely compensates for the loss induced by the defects. Consequently, as γ_q is increased, the system has less net mechanical gain.
- (ii) For $\gamma_q > \gamma_q^{\rm EP}$, the supermodes become increasingly localized such that one dominantly resides in the phonon mode, and the other in the defects. Hence, with an increasing γ_q , the supermode which is dominant in the defects experiences more loss, while the supermode which is dominant in the phonon mode experiences less loss (i.e., increased mechanical gain).

For the special case $\omega_q/\omega_m=1$ [52], the EP emerges at

$$\gamma_q^{\rm EP} = \gamma_m' + 2\sqrt{n_b}g_d,$$

while, when $\partial G/\partial \gamma_q = 0$, the turning point of G is obtained at

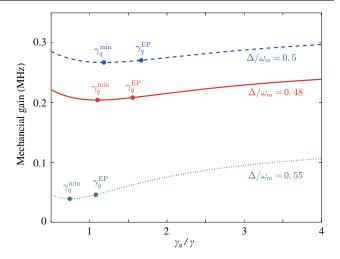


FIG. 5. Mechanical gain G as a function of the TLS loss rate γ_q , for different values of Δ . The parameters used here are $J=0.5\omega_m$, $\omega_q/\omega_m=1$, and $P_l=10~\mu\mathrm{W}$.

$$\gamma_q^{\min} = \sqrt{2n_b} g_d. \tag{15}$$

The slight shift of the turning point from the exact EP position is due to the fact that γ_q^{\min} depends on Δ , while the EP does not. A comparison of the turning points and the EPs for different values of the optical detuning is given in Fig. 5. We note that the slight shift of the turning point from the exact EP position was also observed in a purely optical system (see Ref. [30]). We also note that the EP of this TLS-phonon system is reminiscent of that observed recently in a Jaynes-Cummings system with a single atom trapped in a high-Q cavity (by using, however, a different method of tuning the atom-cavity coupling) [61].

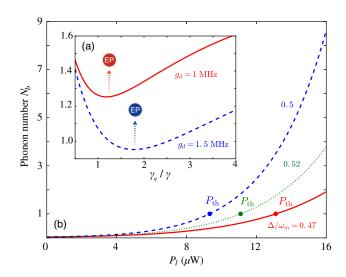


FIG. 6. Stimulated emitted phonon number. The phonon number N_b versus (a) the pump power P_l and (b) the damping rate γ_q , with $\omega_q/\omega_m=1$. Also, we take the achievable values (a) $P_l=10~\mu\mathrm{W}$ and (b) $\gamma_q/\gamma=1$, $g_d=1~\mathrm{MHz}$.

Finally, Fig. 6 shows the phonon number

$$N_b = \exp\left[2(G - \gamma_m)/\gamma_m\right]$$

as a function of the defect loss and the pump power. Features similar to those observed for the mechanical gain also appear for N_b , i.e., more loss leads to the suppression of N_b for $\gamma_q \leq \gamma_q^{\min}$, but N_b is enhanced with more loss for $\gamma_q > \gamma_q^{\min}$. The turning point of N_b corresponds exactly to that of the mechanical gain, as shown in Fig. 2(b), or the threshold power in Fig. 3(b). Figure 6(b) shows that N_b is strongly dependent on Δ , and the optimized condition $\Delta/\omega_m = 0.5$, as in the case without defects, still holds in the presence of TLS defects.

IV. CONCLUSION

In this work, we study the counterintuitive role of defects in the phonon-lasing process. We find that the exact evolutions of the mechanical gain and the threshold power exhibit a turning point as the loss is increased. This effect is closely related to the emergence of an EP in an effective non-Hermitian TLS-phonon system. When exceeding the EP, more TLS loss leads to an enhanced mechanical gain, along with a lowered threshold for the phonon laser. This fact indicates that the detrimental effects of intrinsic lossy defects (naturally existing in solid-state materials) in phonon lasing can be minimized. This effect sheds a different light not only on EP physics and optomechanics but also on the practical control of random-defect phonon devices.

We note that the COM-based phonon laser has already been experimentally realized [3,7], and the effect of inevitably existing defects in the COM device was also studied in the phonon-cooling regime [52]. Our work extends the COM-TLS structures to the mechanical-amplifying regime and reveals the emergence of a loss-induced EP. We establish the relation between EP, TLS loss, and mechanical amplification, which has not been studied before. We also note that, besides material strain [50,52,62], the TLS energy splitting and damping rate can be controlled by external electric fields [51]. This fact opens the way for electrically tuned phonon lasing. Finally, we remark that the optical effect of defects can be incorporated into the optical decay rate, and the mechanical strain induces only the phonon-TLS coupling (not any additional optical effects; see also Ref. [52]). In our future works, we will consider placing a nanotip near the optical resonator [30] to study the interplay of the loss-induced optical EP [30] and the TLS-phonon EP, or placing an atom in the system [63] to study the interplay of the atom-photon coupling and the TLS-phonon coupling. It will also be interesting to study COM squeezing [64,65] or sensing [17,66] in the presence of TLS-phonon EPs.

ACKNOWLEDGMENTS

L.-M. K. is supported by the 973 Program under Grant No. 2013CB921804 and the National Natural Science Foundation of China under Grants No. 11375060 and No. 11434011. H. J. is supported by the National Natural Science Foundation of China under Grants No. 11474087 and No. 11774086. S. K. Ö. is supported by ARO Grant No. W911NF-16-1-0339 and the Pennsylvania State University Materials Research Institute. F. N. is supported by the RIKEN iTHES Project, the MURI Center for Dynamic Magneto-Optics via AFOSR Grant No. FA9550-14-1-0040, the IMPACT program of JST, CREST Grant No. JPMJCR1676, a JSPS Grant-in-Aid for Scientific Research (A), and a grant from the Sir John Templeton Foundation.

- [1] M. Aspelmeyer, T. J. Kippenberg, and F. Marquardt, Cavity optomechanics, Rev. Mod. Phys. **86**, 1391 (2014).
- [2] M. Metcalfe, Applications of cavity optomechanics, Appl. Phys. Rev. 1, 031105 (2014).
- [3] I. S. Grudinin, H. Lee, O. Painter, and K. J. Vahala, Phonon Laser Action in a Tunable Two-Level System, Phys. Rev. Lett. 104, 083901 (2010).
- [4] K. Vahala, M. Herrmann, S. Knünz, V. Batteiger, G. Saathoff, T. W. Hänsch, and Th. Udem, A phonon laser, Nat. Phys. 5, 682 (2009).
- [5] I. Mahboob, K. Nishiguchi, A. Fujiwara, and H. Yamaguchi, Phonon Lasing in an Electromechanical Resonator, Phys. Rev. Lett. 110, 127202 (2013).
- [6] R. P. Beardsley, A. V. Akimov, M. Henini, and A. J. Kent, Coherent Terahertz Sound Amplification and Spectral Line Narrowing in a Stark Ladder Superlattice, Phys. Rev. Lett. 104, 085501 (2010).
- [7] G. Wang, M. Zhao, Y. Qin, Z. Yin, X. Jiang, and M. Xiao, Demonstration of an ultra-low-threshold phonon laser with coupled microtoroid resonators in vacuum, Photonics Res. 5, 73 (2017).
- [8] U. Kemiktarak, M. Durand, M. Metcalfe, and J. Lawall, Mode Competition and Anomalous Cooling in a Multimode Phonon Laser, Phys. Rev. Lett. 113, 030802 (2014).
- [9] J. D. Cohen, S. M. Meenehan, G. S. MacCabe, S. Gröblacher, A. H. Safavi-Naeini, F. Marsili, M. D. Shaw, and O. Painter, Phonon counting and intensity interferometry of a nanomechanical resonator, Nature (London) 520, 522 (2015).
- [10] E. E. Wollman, C. U. Lei, A. J. Weinstein, J. Suh, A. Kronwald, F. Marquardt, A. A. Clerk, and K. C. Schwab, Quantum squeezing of motion in a mechanical resonator, Science 349, 952 (2015).
- [11] C. U. Lei, A. J. Weinstein, J. Suh, E. E. Wollman, A. Kronwald, F. Marquardt, A. A. Clerk, and K. C. Schwab, Quantum Nondemolition Measurement of a Quantum Squeezed State beyond the 3 dB Limit, Phys. Rev. Lett. 117, 100801 (2016).
- [12] N. Lörch and K. Hammerer, Sub-Poissonian phonon lasing in three-mode optomechanics, Phys. Rev. A 91, 061803(R) (2015).

- [13] N. Li, J. Ren, L. Wang, G. Zhang, P. Hänggi, and B. Li, Phononics: Manipulating heat flow with electronic analogs and beyond, Rev. Mod. Phys. 84, 1045 (2012).
- [14] R. Fleury, D. L. Sounas, C. F. Sieck, M. R. Haberman, and A. Alù, Sound isolation and giant linear nonreciprocity in a compact acoustic circulator, Science **343**, 516 (2014).
- [15] D. Hatanaka, I. Mahboob, K. Onomitsu, and H. Yamaguchi, A phonon transistor in an electromechanical resonator array, Appl. Phys. Lett. 102, 213102 (2013).
- [16] H. Han, B. Li, S. Volz, and Y. A. Kosevich, Ultracompact Interference Phonon Nanocapacitor for Storage and Lasing of Coherent Terahertz Lattice Waves, Phys. Rev. Lett. 114, 145501 (2015).
- [17] A. Ganesan, C. Do, and A. Seshia, Phononic Frequency Comb via Intrinsic Three-Wave Mixing, Phys. Rev. Lett. 118, 033903 (2017).
- [18] L. J. Swenson, A. Cruciani, A. Benoit, M. Roesch, C. S. Yung, A. Bideaud, and A. Monfardini, High-speed phonon imaging using frequency-multiplexed kinetic inductance detectors, Appl. Phys. Lett. 96, 263511 (2010).
- [19] S. R. Sklan, Splash, pop, sizzle: Information processing with phononic computing, AIP Adv. 5, 053302 (2015).
- [20] B. Peng, Ş. K. Özdemir, F. Lei, F. Monifi, M. Gianfreda, G. L. Long, S. Fan, F. Nori, C. M. Bender, and L. Yang, Parity-time-symmetric whispering-gallery microcavities, Nat. Phys. 10, 394 (2014).
- [21] H. Jing, S. K. Özdemir, X.-Y. Lü, J. Zhang, L. Yang, and F. Nori, PT-Symmetric Phonon Laser, Phys. Rev. Lett. 113, 053604 (2014).
- [22] H. Jing, Ş. K. Özdemir, Z. Geng, J. Zhang, X.-Y. Lü, B. Peng, L. Yang, and F. Nori, Optomechanically-induced transparency in parity-time-symmetric microresonators, Sci. Rep. 5, 9663 (2015).
- [23] Y. Jiao, H. Lü, J. Qian, Y. Li, and H. Jing, Nonlinear optomechanics with gain and loss: Amplifying higher-order sideband and group delay, New J. Phys. 18, 083034 (2016).
- [24] X.-Y. Lü, H. Jing, J.-Y. Ma, and Y. Wu, PT-Symmetry-Breaking Chaos in Optomechanics, Phys. Rev. Lett. 114, 253601 (2015).
- [25] H. Jing, Ş. K. Özdemir, H. Lü, and F. Nori, High-order exceptional points in optomechanics, Sci. Rep. 7, 3386 (2017).
- [26] J. Zhang, B. Peng, Ş. K. Özdemir, Y.-X. Liu, H. Jing, X.-Y. Lü, Y.-L. Liu, L. Yang, and F. Nori, Giant nonlinearity via breaking parity-time symmetry: A route to low-threshold phonon diodes, Phys. Rev. B 92, 115407 (2015).
- [27] D. W. Schönleber, A. Eisfeld, and R. El-Ganainy, Optomechanical interactions in non-Hermitian photonic molecules, New J. Phys. 18, 045014 (2016).
- [28] B. He, L. Yang, and M. Xiao, Dynamical phonon laser in coupled active-passive microresonators, Phys. Rev. A 94, 031802(R) (2016).
- [29] A. Guo, G. J. Salamo, D. Duchesne, R. Morandotti, M. Volatier-Ravat, V. Aimez, G. A. Siviloglou, and D. N. Christodoulides, Observation of PT-Symmetry Breaking in Complex Optical Potentials, Phys. Rev. Lett. 103, 093902 (2009).
- [30] B. Peng, Ş. K. Özdemir, S. Rotter, H. Yilmaz, M. Liertzer, F. Monifi, C. M. Bender, F. Nori, and L. Yang, Loss-induced suppression and revival of lasing, Science 346, 328 (2014).

- [31] Z. Lin, H. Ramezani, T. Eichelkraut, T. Kottos, H. Cao, and D. N. Christodoulides, Unidirectional Invisibility Induced by PT-Symmetric Periodic Structures, Phys. Rev. Lett. 106, 213901 (2011).
- [32] A. Regensburger, C. Bersch, M.-A. Miri, G. Onishchukov, D. N. Christodoulides, and U. Peschel, Parity-time synthetic photonic lattices, Nature (London) 488, 167 (2012).
- [33] B. Peng, Ş. K. Özdemir, M. Liertzer, W. Chen, J. Kramer, H. Yilmaz, J. Wiersig, S. Rotter, and L. Yang, Chiral modes and directional lasing at exceptional points, Proc. Natl. Acad. Sci. U.S.A. 113, 6845 (2016).
- [34] J. Doppler, A. A. Mailybaev, J. Böhm, U. Kuhl, A. Girschik, F. Libisch, T. J. Milburn, P. Rabl, N. Moiseyev, and S. Rotter, Dynamically encircling an exceptional point for asymmetric mode switching, Nature (London) 537, 76 (2016).
- [35] R. Fleury, D. Sounas, and A. Alù, An invisible acoustic sensor based on parity-time symmetry, Nat. Commun. 6, 5905 (2015).
- [36] N. Bender, S. Factor, J. D. Bodyfelt, H. Ramezani, D. N. Christodoulides, F. M. Ellis, and T. Kottos, Observation of Asymmetric Transport in Structures with Active Nonlinearities, Phys. Rev. Lett. 110, 234101 (2013).
- [37] P. Peng, W. Cao, C. Shen, W. Qu, J. Wen, L. Jiang, and Y. Xiao, Anti-parity-time symmetry with flying atoms, Nat. Phys. **12**, 1139 (2016).
- [38] H. Xu, D. Mason, L. Jiang, and J. G. E. Harris, Topological energy transfer in an optomechanical system with exceptional points, Nature (London) **537**, 80 (2016).
- [39] M. Morita, T. Ohmi, E. Hasegawa, M. Kawakami, and M. Ohwada, Growth of native oxide on a silicon surface, J. Appl. Phys. **68**, 1272 (1990).
- [40] R. C. Zeller and R. O. Pohl, Thermal conductivity and specific heat of noncrystalline solids, Phys. Rev. B 4, 2029 (1971)
- [41] P. W. Anderson, B. I. Halperin, and C. M. Varma, Anomalous low-temperature thermal properties of glasses and spin glasses, Philos. Mag. **25**, 1 (1972).
- [42] W. A. Phillips, Tunneling states in amorphous solids, J. Low Temp. Phys. **7**, 351 (1972).
- [43] B. Golding and J. E. Graebner, Phonon Echoes in Glass, Phys. Rev. Lett. **37**, 852 (1976).
- [44] D. V. Anghel, T. Kühn, Y. M. Galperin, and M. Manninen, Interaction of two-level systems in amorphous materials with arbitrary phonon fields, Phys. Rev. B **75**, 064202 (2007).
- [45] H. M. Carruzzo, E. R. Grannan, and C. C. Yu, Nonequilibrium dielectric behavior in glasses at low temperatures: Evidence for interacting defects, Phys. Rev. B **50**, 6685 (1994).
- [46] L. G. Remus, M. P. Blencowe, and Y. Tanaka, Damping and decoherence of a nanomechanical resonator due to a few two-level systems, Phys. Rev. B **80**, 174103 (2009).
- [47] J. M. Martinis, K. B. Cooper, R. McDermott, M. Steffen, M. Ansmann, K. D. Osborn, K. Cicak, S. Oh, D. P. Pappas, R. W. Simmonds, and C. C. Yu, Decoherence in Josephson Qubits from Dielectric Loss, Phys. Rev. Lett. 95, 210503 (2005).
- [48] A. M. Zagoskin, S. Ashhab, J. R. Johansson, and F. Nori, Quantum Two-Level Systems in Josephson Junctions as

- Naturally Formed Qubits, Phys. Rev. Lett. **97**, 077001 (2006).
- [49] M. Neeley, M. Ansmann, R. C. Bialczak, M. Hofheinz, N. Katz, E. Lucero, A. O'Connell, H. Wang, A. N. Cleland, and J. M. Martinis, Process tomography of quantum memory in a Josephson-phase qubit coupled to a two-level state, Nat. Phys. 4, 523 (2008).
- [50] G. J. Grabovskij, T. Peichl, J. Lisenfeld, G. Weiss, and A. V. Ustinov, Strain tuning of individual atomic tunneling systems detected by a superconducting qubit, Science 338, 232 (2012).
- [51] Y. J. Rosen, M. S. Khalil, A. L. Burin, and K. D. Osborn, Random-Defect Laser: Manipulating Lossy Two-Level Systems to Produce a Circuit with Coherent Gain, Phys. Rev. Lett. 116, 163601 (2016).
- [52] T. Ramos, V. Sudhir, K. Stannigel, P. Zoller, and T. J. Kippenberg, Nonlinear Quantum Optomechanics via Individual Intrinsic Two-Level Defects, Phys. Rev. Lett. 110, 193602 (2013).
- [53] L. Tian, Cavity cooling of a mechanical resonator in the presence of a two-level-system defect, Phys. Rev. B 84, 035417 (2011).
- [54] H. Wang, Z. Wang, J. Zhang, Ş. K. Özdemir, L. Yang, and Y.-X. Liu, Phonon amplification in two coupled cavities containing one mechanical resonator, Phys. Rev. A 90, 053814 (2014).
- [55] J. Lisenfeld, C. Müller, J. H. Cole, P. Bushev, A. Lukashenko, A. Shnirman, and A. V. Ustinov, Measuring the Temperature Dependence of Individual Two-Level Systems by Direct Coherent Control, Phys. Rev. Lett. 105, 230504 (2010).
- [56] M. Kreibich, J. Main, H. Cartarius, and G. Wunner, Hermitian four-well potential as a realization of a PTsymmetric system, Phys. Rev. A 87, 051601(R) (2013).

- [57] F. Bagarello, M. Lattuca, R. Passante, L. Rizzuto, and S. Spagnolo, Non-Hermitian Hamiltonian for a modulated Jaynes-Cummings model with PT symmetry, Phys. Rev. A 91, 042134 (2015).
- [58] C. M. Bender and S. Boettcher, Real Spectra in Non-Hermitian Hamiltonians Having PT symmetry, Phys. Rev. Lett. 80, 5243 (1998).
- [59] C. M. Bender, S. Boettcher, and P. N. Meisinger, PTsymmetric quantum mechanics, J. Math. Phys. (N.Y.) 40, 2201 (1999).
- [60] C. M. Bender, Making sense of non-Hermitian Hamiltonians, Rep. Prog. Phys. 70, 947 (2007).
- [61] Y. Choi, S. Kang, S. Lim, W. Kim, J.-R. Kim, J.-H. Lee, and K. An, Quasieigenstate Coalescence in an Atom-Cavity Quantum Composite, Phys. Rev. Lett. 104, 153601 (2010).
- [62] H. Wang, X. Gu, Y.-X. Liu, A. Miranowicz, and F. Nori, Tunable photon blockade in a hybrid system consisting of an optomechanical device coupled to a two-level system, Phys. Rev. A 92, 033806 (2015).
- [63] K. M. Birnbaum, A. Boca, R. Miller, A. D. Boozer, T. E. Northup, and H. J. Kimble, Photon blockade in an optical cavity with one trapped atom, Nature (London) 436, 87 (2005).
- [64] X. Hu and F. Nori, Squeezed Phonon States: Modulating Quantum Fluctuations of Atomic Displacements, Phys. Rev. Lett. 76, 2294 (1996).
- [65] X. Hu and F. Nori, Phonon Squeezed States Generated by Second-Order Raman Scattering, Phys. Rev. Lett. 79, 4605 (1997).
- [66] Q. Huang et al., Nanofibre optic force transducers with subpiconewton resolution via near-field plasmon-dielectric interactions, Nat. Photonics 11, 352 (2017).