# Leggett-Garg inequality violations with a large ensemble of qubits

Neill Lambert,<sup>1,\*</sup> Kamanasish Debnath,<sup>1,2</sup> Anton Frisk Kockum,<sup>1</sup> George C. Knee,<sup>3,4,5</sup> William J. Munro,<sup>3</sup> and Franco Nori<sup>1,6</sup>

<sup>1</sup>CEMS, RIKEN, Wako-shi, Saitama 351-0198, Japan

<sup>2</sup>Amity Institute of Applied Sciences, Amity University, Noida - 201303 (U.P.), India
<sup>3</sup>NTT Basic Research Laboratories, NTT Corporation, 3-1 Morinosato Wakamiya, Atsugi, Kanagawa 243-0198, Japan
<sup>4</sup>Department of Materials, University of Oxford, Parks Road, Oxford OX1 3PH, United Kingdom
<sup>5</sup>Department of Physics, University of Warwick, Gibbet Hill Road, Coventry CV4 7AL, United Kingdom
<sup>6</sup>Department of Physics, University of Michigan, Ann Arbor, Michigan 48109-1040, USA
(Received 19 April 2016; published 5 July 2016)

We investigate how discrete internal degrees of freedom in a quasimacroscopic system affect the violation of the Leggett-Garg inequality, a test of macroscopic realism based on temporal correlation functions. As a specific example, we focus on an ensemble of qubits subject to collective and individual noise. This generic model can describe a range of physical systems, including atoms in cavities, electron or nuclear spins in nitrogen-vacancy (NV) centers in diamond, erbium in  $Y_2 \text{SiO}_5$ , bismuth impurities in silicon, or arrays of superconducting circuits, to indicate but a few. Such large ensembles are potentially more macroscopic than other systems that have been used so far for testing the Leggett-Garg inequality and open a route toward probing the boundaries of quantum mechanics at macroscopic scales. We find that, because of the nontrivial internal structure of such an ensemble, the behavior of different measurement schemes, under the influence of noise, can be surprising. We discuss which measurement schemes are optimal for flux qubits and NV centers, and some of the technological constraints and difficulties for observing such violations with present-day experiments.

### DOI: 10.1103/PhysRevA.94.012105

#### I. INTRODUCTION

The crossover between classical and quantum worlds still remains under debate, even 80 years after Schrödinger's famous "cat" thought experiment [1]. For example, the precise details of how the classical macroscopic world arises from the quantum one, and whether there is an unknown fundamental boundary between the two, still remains a topic of vigorous study. In 1964, Bell [2] made the assumptions of realism and locality to derive an inequality for correlations between spatially separated events whose violation can rule out certain classes of alternative theories to quantum mechanics. More recently, Leggett and Garg [3] asked a related but different question: can a large, macroscopic system be in a genuine quantum superposition, or is there some unknown mass, particle number, or length-scale limit where substantial corrections to quantum theory prevent such a state of affairs? To give a quantitative tool to test for such breakdowns they assumed the twin assumptions of macroscopic realism and noninvasive measurability to construct what is now known as the Leggett-Garg inequality (LGI) [3,4]. Violations of this inequality by large systems rule out certain classes of noninvasive realistic theories (henceforth termed macrorealism), and provide evidence of quantum effects at the macroscopic scale. With advancements in fabrication techniques [5–7] and a number of LGI violations being reported in microscopic systems [8–11], it has become important to test the inequality on arguably "larger" macroscopic systems [12], and push back further the demarcation between quantum and classical worlds.

Alongside this lingering fundamental question, advancements in nanomechanical devices [13] such as suspended resonators [14], optomechanical mirrors [15,16], and vibrating

membranes [17], have generated interest in understanding the crossover from the quantum to classical regimes. Similarly, circuit QED [6,18] has helped in the exploration of phenomena such as superradiance [19] and entanglement [7] in low-noise environments [20] with quasimacroscopic systems. In addition, it is becoming apparent that the physics of systems with internal structure, which cannot be assumed to be restricted to a simple two-level Hilbert space, is both rich and useful; Budroni and Emary [21] found that the magnitude of the violation can increase as the number of internal levels increases, reaching an upper bound, a temporal analog to the Tsirelson bound [22] for the Bell inequality. Additionally, George et al. [23] found that a multilevel system could exhibit a violation of the LGI while not violating a related condition known both as the quantum witness equality [24], or "no-signalling in time" [25]—arguably allowing one to discount a stricter class of macrorealist theories. Finally, Budroni et al. [26] considered the continuum limit of a macroscopic ensemble and characterized the requirements on measurements in this

Here, we theoretically investigate the LGI in a discrete ensemble of N two-level quantum systems, physical manifestations of which include arrays of nearly identical flux qubits, nitrogen-vacancy (NV) centers in diamond, erbium in  $Y_2SiO_5$ , and bismuth impurities in silicon [27]. In particular, we study the effects of various choices of measurement schemes or protocols, from the point of view both of the degree of macroscopicity and the feasibility of observing a LGI violation.

We select and investigate six different measurement schemes, which are all defined in the fully symmetric subspace of the N qubits. This subspace forms a ladder of state manifolds indexed by the number n of excited qubits in that manifold  $n \in \{0,1,2,\ldots,N\}$ , and can thus be viewed as an (N+1)-dimensional system which we call the "large spin."

<sup>\*</sup>nwlambert@gmail.com

Following convention, we use the simply related variable m = n - N/2. Setting j = N/2, our ladder is indexed by the label  $m \in \{-j, -j + 1, \ldots, j - 1, j\}$ . In the noise-free case, we evaluate, where feasible, both analytic expressions and numerical simulations of the Leggett-Garg parameter and attempt to extrapolate to large-N limits. We then consider, numerically, each protocol's performance under both collective and individual qubit noise. Finally, we consider whether each scheme allows for a macroscopic interpretation of an observed violation.

Based on the above analysis, our main results in this work are twofold. First, among the options considered here, a measurement which distinguishes substates of the collective large-spin Hilbert space, and which bins around the center of that space, gives a violation of the LGI which is the most robust against noise. In addition, this violation does not vanish as  $N \to \infty$ . Second, in contrast, we find that, if one wishes to fully explore the notion of macroscopic quantum effects in such systems, a measurement which only returns information on extreme states of the collective large-spin Hilbert space is the most ideal. However, while robust against dephasing, such a measurement is sensitive to both collective and individual dissipation, and violations may be masked by such unwanted noise.

### II. THE LEGGETT-GARG INEQUALITY

We consider the Leggett-Garg parameter in the form

$$K = C_{21} + C_{32} - C_{31}, (1)$$

where  $C_{\beta\alpha}$  is the correlation function of a dichotomic variable  $Q=\pm 1$  measured at two times  $t_{\beta}>t_{\alpha}$  such that  $C_{\beta\alpha}\equiv$  $\langle Q(t_{\beta})Q(t_{\alpha})\rangle$  [3,4]. Leggett and Garg derived [3], under the assumptions of macroscopic realism and noninvasive measurement, their inequality  $K \leq 1$ , and showed that a quantum two-level system easily violates this bound. While, as with the Bell inequality, many forms of the inequality exist [4,28,29], we employ this form because it is typically violated for short time intervals between measurements. In addition, although the LGI is not a sufficient condition for macrorealism (unlike the related condition derived in Refs. [24,25]), the LGI remains nevertheless a necessary condition whose violation implies the failure of at least one of Leggett and Garg's assumptions [3]. Furthermore, the LGI has various attractive properties [4] not shared by other conditions—for example, it is possible to find state-independent violations [30], allowing the use of the highly mixed thermal states we expect to describe some qubit ensembles.

The spirit of the LGI is to perform experiments on larger and larger systems, checking for a violation of this, or an equivalent, inequality (having removed all sources of decoherence and dissipation that one can control and understand from within quantum mechanics itself). A violation would then rule out macrorealism at that scale. A macrorealist might argue either (i) that there are broader classes of alternative theories to quantum mechanics, particularly ones which include invasive measurements in a fundamental way or (ii) that the violation is due simply to clumsy measurements. One way to go beyond such doubts is to combine the LGI with a test of how invasive the measurements themselves are [23,31,32]. Such an analysis

in the context of large ensembles would be a fruitful topic of future research.

#### III. MODEL AND MEASUREMENT SCHEMES

We find it useful to define  $\sigma_x^{(k)}$  and  $\sigma_z^{(k)}$  as the Pauli x and z matrices, respectively, for qubit k = 1, 2, ..., N. We then consider the dynamics governed by the Hamiltonian

$$H = \hbar \frac{\omega_q}{2} \sum_{k=1}^{N} \sigma_z^{(k)} + \hbar \Omega \cos(\omega_d t) \sum_{k=1}^{N} \sigma_x^{(k)}, \qquad (2)$$

where  $\omega_q$  is the energy splitting of the qubits, which we assume to be homogenous, and  $\Omega$  is a transverse drive. This allows us to use standard spin-resonance techniques to obtain the effective Hamiltonian in the interaction picture, and under the rotating-wave approximation, so that, when  $\omega_d = \omega_q$  and  $\Omega \ll \omega_q$ , the ensemble Hamiltonian becomes

$$H^{(I)} = \hbar\Omega \sum_{k=1}^{N} \frac{\sigma_x^{(k)}}{2} \equiv \hbar\Omega J_x.$$
 (3)

Here we have used the collective operator  $J_x = \sum_{k=1}^N \sigma_x^{(k)}/2$ , which represents the x component of the angular momentum operator defining the ensemble behavior of the N qubits. We also define the collective lowering operator as  $J_- = \sum_{k=1}^N \sigma_-^{(k)}$ , and the z component of the angular momentum operator as  $J_z = \sum_{k=1}^N \sigma_z^{(k)}/2$ . In all of the following we operate in the interaction picture and drop the label (I) from the Hamiltonian.

To find a violation of the LGI, we fix the initial state of our N qubits to the fully polarized state  $\psi(t=0)=|\uparrow\uparrow\cdots\uparrow\rangle$  in the z direction. Note that, in the pure-evolution case, the results are largely independent of the initial condition. However, in the presence of noise, particularly dissipation in the z basis, this initial condition is favorable to give large violations for large N for most schemes. In terms of the collective operators, one has  $J_z\psi(t=0)=j\psi(t=0)$ , i.e., the initial state is the highest-weight m=j eigenstate of our large spin in the z direction. In constructing the correlation functions used in the LGI, we assume that we perform measurements in the z basis at consecutive times  $t_1=0$ ,  $t_2=\tau$ , and  $t_3=2\tau$ . The z basis is chosen to be the one which couples to the measurement device and thus corresponds to a physical observable of the macroscopic ensemble.

In addition to the above unitary evolution, we also assume that each qubit can experience individual dephasing with rate  $\gamma_D$  and dissipation  $\gamma_L$ . In addition, we assume that the ensemble as a whole can experience a collective dephasing  $\Gamma_D$  and dissipation  $\Gamma_L$ . These act on the individual or collective z basis, because this is the fundamental energy basis of our ensemble in the laboratory frame. The total dynamics is then described by the master equation,

$$\dot{\rho} = \mathcal{M}[\rho] = -\frac{i}{\hbar}[H, \rho] + \sum_{k=1}^{N} \left\{ \frac{\gamma_D}{2} \mathcal{L}[\sigma_z^{(k)}] \rho + \gamma_L \mathcal{L}[\sigma_-^{(k)}] \rho \right\} + 2\Gamma_D \mathcal{L}[J_z] \rho + \Gamma_L \mathcal{L}[J_-] \rho, \tag{4}$$

where  $\rho$  is the density matrix of the system,  $\mathcal{L}[a]$  is the Lindblad operator  $\mathcal{L}[a]\rho = a\rho a^{\dagger} - \frac{1}{2}\{a^{\dagger}a,\rho\}$ , and we assume

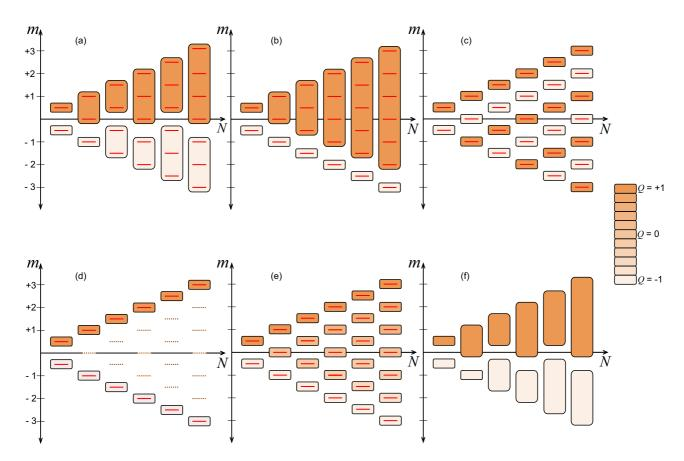


FIG. 1. The six different measurement schemes at a glance. Note that the ordering of the protocols we use in this figure is replicated in Figs. 2–5. The boxes enclose levels giving the same value for Q and the box coloring corresponds to the Q value. Solid lines for levels within the boxes indicate that the measurement projects the system onto that specific state. Measurement results for levels not enclosed by boxes are discarded. (a) VN centrally binned:  $q_{m>0}=+1$  and  $q_{m\leqslant 0}=-1$ . (b) VN single-state binned:  $q_{-j}=-1$ , and  $q_{m>-j}=+1$ . (c) VN parity binned:  $q_m=+1$  for  $m=j,j-2,j-4,\ldots$  and  $q_m=-1$  for  $m=j-1,j-3,j-5,\ldots$  (d) VN extreme-state binned:  $q_j=+1,q_{-j}=-1$ , and all other measurement results are discarded. (e) VN normalized  $J_z$  measurement:  $q_m=m/j$ . (f) Lüders centrally binned:  $q_{m>0}=+1$  and  $q_{m\leqslant 0}=-1$ , but, unlike the other schemes, the measurement does not project further within these two subspaces.

negligible temperature. Note that we have scaled  $\Gamma_D$  so that the collective and individual dephasing contributions are equivalent in the N=1 limit. When all the dephasing and dissipation terms are zero, we can often obtain analytical results, as will be described below and in detail in Appendix A. When the collective dephasing or dissipation are nonzero,  $\Gamma_i \neq 0$ , we numerically solve [33,34] the above master equation within the large-spin (N+1)-dimensional restricted Hilbert space. When the individual qubit dephasing or dissipation is nonzero,  $\gamma_i \neq 0$ , we perform numerical simulations which take into account the full  $2^N$  Hilbert space of the ensemble. This restricts us to investigating a smaller range of N (due to having only finite computational resources).

Our measurement protocols fall into two classes, depending on the physics of the measurement process itself. The first class relates to a projective measurement of  $J_z$ , followed by one of five different data-processing steps or "binning" strategies. Immediately after the measurement, the ensemble is left in an eigenstate of  $J_z$ : the appropriate state-update rule is that of von Neumann (VN),

$$\rho^{M} \to \sum_{m} q_{m} |m\rangle\langle m|\rho|m\rangle\langle m|, \tag{5}$$

where  $\rho$  is the state immediately before the measurement, and  $\rho^M$  is the state immediately after. The data-processing step, however, "compresses" the eigenvalue and reduces it to  $\pm 1$  according to one of a set of predetermined rules (introduced below). The second class of measurement relates to a projective measurement of a different observable, where each projector is a sum of  $J_z$  eigenprojectors. Because the binning is performed *prior* to the measurement itself, the measurement preserves coherence within each binning subspace. We discuss this further below, in Sec. III F.

The choice of binning strategy and state-update rule allow for a large number of measurement strategies. This set of strategies was analyzed for the largest possible violation, in the pure-evolution case, in Ref. [21], by using convex optimization techniques. There, they found that using the VN update rule and binning the measurement results in terms of a single state versus all others gave the largest possible violation. Here we instead look in detail at six distinct, but experimentally motivated, strategies (shown in Fig. 1), and how they behave under the influence of noise.

We will begin with the first class of measurement scheme: given the VN state-update rule we can write down an explicit formula for the correlation functions with which we construct

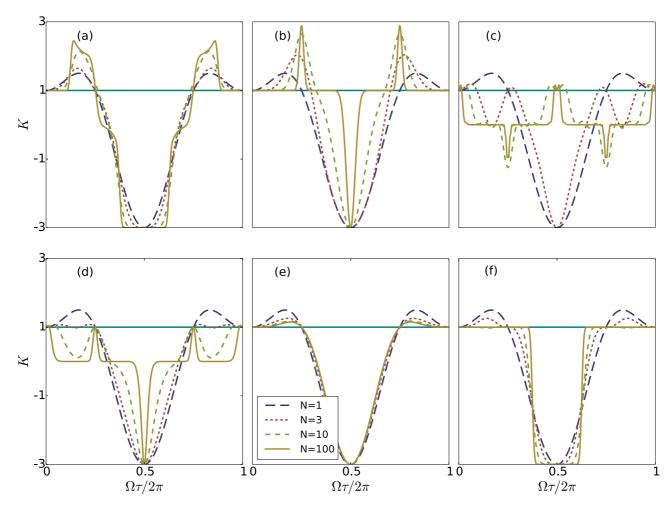


FIG. 2. Variation of the LG parameter K as a function of time between measurements for all six schemes (see Fig. 1 for a schematic explanation of each scheme or protocol) with  $N = \{1,3,10,100\}$ . The turquoise line in each figure marks the classical bound  $K \le 1$ . Note that all schemes converge to the same result for a single qubit, N = 1. Here, the different schemes are (a) VN centrally binned, (b) VN single-state binned, (c) VN parity binned, (d) VN extreme-state binned, (e) VN Normalized  $J_z$  measurement, and (f) Lüders centrally binned.

the LGI:

$$\langle Q(t_2)Q(t_1)\rangle = \operatorname{tr} \left[ \sum_{k} q_k |k\rangle \langle k| \mathcal{U}(t_2 - t_1) \right] \times \sum_{m} q_m |m\rangle \langle m| \rho(t_1) |m\rangle \langle m| , \qquad (6)$$

where  $U(t_2 - t_1) = \exp[\mathcal{M}(t_2 - t_1)]$  is the propagator in superoperator form, such that it acts on all operators to the right.

## A. von Neumann centrally binned

We first consider a binning strategy where, in the above formula, we choose  $q_{m\geqslant 0}=+1$  and  $q_{m<0}=-1$ . This choice is depicted schematically in Fig. 1(a), while Fig. 2(a) shows the corresponding LG parameter K as a function of time for different ensemble sizes. One immediately sees that, for this protocol, the maximum violation increases with the ensemble size, seeming to tend to a maximum around  $\Omega \tau = \pi/4$ . This dependence of the maxima on the ensemble size is shown more explicitly in Fig. 3(a). In Appendix A, we show how the pure-state results can be calculated analytically.

Within Fig. 3(a) we show the influence of strong collective noise  $\Gamma_D=\frac{\Omega}{2\pi}$  (dashed line with  $\Gamma_L=0$ ) and  $\Gamma_L=\frac{0.5\Omega}{2\pi}$  (dotted line with  $\Gamma_D=0$ ). The maximum is almost unaffected by the strong collective dephasing  $\Gamma_D$  but is strongly influenced by the collective dissipation  $\Gamma_L$ . In Fig. 4(a) we show the effect of individual noise for a smaller range of N(due to the drastically larger Hilbert space required, because individual noise breaks the large-spin symmetry, necessitating a full  $2^N$  simulation). Here we see that, for this scheme, collective and individual dephasing have a similar minor effect, while collective dissipation is much more damaging, for large N, than individual noise. The latter can be attributed to the collective superradiance [35,36] that occurs when a large ensemble of identical emitters experiences collective dissipation. (Note that with the equivalent binning scheme  $q_{m\geqslant 0}=+1$  and  $q_{m<0}=-1$ , which we have not explicitly shown, for odd values of N + 1 one sees slightly different small-N behavior, but the same large-N limit.)

## B. von Neumann single-state binning

In Ref. [21] they found that, at least in the closed-system case, the largest violation occurred for the choice of  $q_{-i} = -1$ 

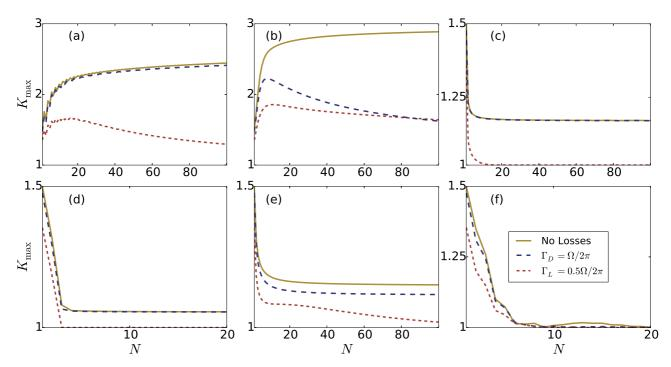


FIG. 3.  $K_{\text{max}}$  as a function of N, both for the noise-less evolution and in the presence of collective dephasing  $\Gamma_D = \frac{\Omega}{2\pi}$  and collective relaxation  $\Gamma_L = \frac{0.5\Omega}{2\pi}$ , for all measurement schemes. The cases with noise were evaluated numerically, but are still amenable to large-N evaluation due to the reduced Hilbert space of a collective spin. In figures (d) and (f) we truncate the x-axis at smaller values of N as both saturate for large N and have interesting features at small N values. Here, the different schemes are (a) VN centrally binned, (b) VN single-state binned, (c) VN parity binned, (d) VN extreme-state binned, (e) VN normalized  $J_z$  measurement, and (f) Lüders centrally binned.

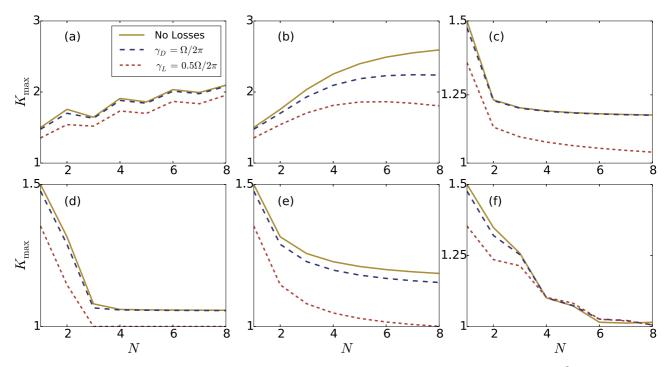


FIG. 4.  $K_{\text{max}}$  as a function of N, both for the case of no noise and in the presence of individual dephasing  $\gamma_D = \frac{\Omega}{2\pi}$  noise and individual relaxation  $\gamma_L = \frac{0.5\Omega}{2\pi}$  noise. These values are large compared to the noise achieved with currently available flux qubits and NV centers, in order to show an extreme limit. The results are evaluated numerically, but we are restricted to much smaller values of N because we must include the full  $2^N$  Hilbert space for the calculations with such individual decoherence. Here, the different schemes are (a) VN centrally binned, (b) VN single-state binned, (c) VN parity binned, (d) VN extreme-state binned, (e) VN normalized  $J_z$  measurement, and (f) Lüders centrally binned.

and  $q_{m>-j}=+1$ , i.e., where only one state (the lowest-lying state in the large-spin bases, for example) contributes to one of the binned results, and all the other states contribute to the other binning outcome. This is shown schematically in Fig. 1(b), and the time dependence of K is illustrated in Fig. 2(b). As shown in Fig. 2(b), as N is increased one sees an asymptotic limit (for the pure-evolution case) that can be evaluated analytically:  $K_{\text{max}}(N \to \infty) \to 3$  (see Ref. [21] and Appendix A herein).

However, this protocol is sensitive to both collective and individual noise. Figures 3(b) and 4(b) show that, as N increases, the bound is substantially reduced when compared to the pure-evolution case. Unlike the previous case (VN centrally binned) it is quite sensitive to both collective and individual dephasing and Fig. 4(b) indicates a crossing where individual noise becomes more detrimental. One should note that Fig. 2(b) suggests that the time-window for observing the violation narrows as N increases. This can be attributed to the fact that the dynamics of the system means the probability of it being in the  $q_{-j} = -1$  binning subspace diminishes as N increases. One may hypothesize that this influences the sensitivity to noise that we observe in Figs. 3(b) and 4(b).

#### C. von Neumann parity binning

Another binning strategy previously employed elsewhere [21] is to assign the Q values according to the parity of the  $J_z$  states. As an example here, we use  $q_m = +1$  for  $m = j, j - 2, j - 4, \ldots$  and  $q_m = -1$  for  $m = j - 1, j - 3, j - 5, \ldots$  [see Fig. 1(c)]. One immediately notices in Fig. 2(c) that the maximum violation diminishes as N increases, apparently reaching a small constant value with an initial maxima at small times. The behavior under collective dephasing appears robust, but collective dissipation [Fig. 3(c)] has a strong influence even at moderate N values, entirely removing the violation.

## D. von Neumann extreme-state binning

Various precise definitions of what constitutes a truly "macroscopic" superposition abound. A necessary but not sufficient criterion proposed by Leggett himself was the "extensive difference" of the possible measurement results, i.e., difference in the expectation value, normalized to some appropriate atomic scale, between the two dichotomic outcomes. In the schemes we have discussed so far, even for large N, it is difficult to a priori look at the LGI and argue that the violation arises due to the coherence between macroscopically distinct states (e.g., the evolution could, in principle, be constrained to a subspace of states differing only by  $\Delta m \ll N$ ). Given this motivation to make the definition of "macroscopic" more vivid, we consider a measurement with eigenprojectors onto only the extreme sublevels of any N ensemble; namely, for measurement results where  $m \neq \pm i$ are discarded (assigned q = 0), while the extreme states are binned according to  $q_j = +1, q_{-j} = -1$ , as these are the most distinct [see Fig. 1(d)]. If a violation of the LGI is found with this class of measurement, then this is evidence of coherence between the two extreme states, since the contribution from other, less distinct states, is completely suppressed by our assigning them a zero eigenvalue. For a fuller discussion of this notion of macroscopicity, see Sec. IV.

For this choice of measurement protocol, Fig. 2(d) shows the variation of K with time for different ensemble sizes, and Fig. 3(d) shows how the maximum changes with N. We see that the maximum violation diminishes but saturates at large N such that, even though we throw away many intermediate states, a violation with a large ensemble is still possible [albeit in a shorter and shorter time window, as per schemes (b) and (c)]. In Appendix A, we show how to evaluate the noise-free result analytically, which in this case reduces to a manageable form, giving, for the full LGI,

$$K = \left[\cos\left(\frac{\Omega\tau}{2}\right)\right]^{4j} - \left[\sin\left(\frac{\Omega\tau}{2}\right)\right]^{4j} + \left[\cos\left(\frac{\Omega\tau}{2}\right)\right]^{8j} - \left[\sin\left(\frac{\Omega\tau}{2}\right)\right]^{8j} - \left[\cos\left(\Omega\tau\right)\right]^{4j} + \left[\sin\left(\Omega\tau\right)\right]^{4j}. \tag{7}$$

We find that, resolving the LGI for very large values of N suggests  $K_{\text{max}} \rightarrow 1.055$ .

This binning strategy is, like parity binning, robust to collective and individual dephasing as N increases but is sensitive to both collective and individual dissipation [see Figs. 3(d) and 4(d)]. Thus, while physically appealing due to its clearer "macroscopic" interpretation, this approach represents an experimental challenge in truly large systems.

The possibility of finding a larger violation (with this measurement protocol) by engineering a more complicated dynamics (e.g., a coupling between just the extreme states) for the ensemble would be an interesting line of future enquiry.

## E. von Neumann normalized $J_z$ measurement

The LGI allows not just for truly dichotomic outcomes, but also for O to take on a continuous value in the range [-1,1]. As long as these values are bounded, one can derive the LGI without any loss of generality. For completeness, here we show how taking this approach influences the violation. Again, we assume that our measurement device can distinguish the (N+1) eigenstates m, but that our measurement outcomes are binned in such a way that they correspond to the measurement of the large-spin  $J_z$  operator normalized by N/2. In other words,  $q_m = m/j$  [see Fig. 1(e)]. Figure 2(e) shows the variation of K as a function of time for varying ensemble size. The violation diminishes and saturates to a constant value as a function of N, as seen in Fig. 3(e) (again, see Appendix A for an analytical formula for the noise-free case). The influence of collective noise in this case is once again quite strong, with dephasing reducing the maxima, and dissipation again removing the violation completely for large N, although in this case the influence of individual dissipation is more detrimental, as seen in Fig. 4(e).

### F. Lüders state-update rule with central binning

Finally, in contrast to all the previous examples, we consider the case where our measurement device is not capable of distinguishing which of the m sublevels the system is in. Modelling such a measurement requires a slightly different definition of the postmeasurement state. We assume that

the measurement device distinguishes the  $m \ge 0$  and m < 0 subspaces, and bins accordingly [illustrated schematically in Fig. 1(f)]; thus, following the definition of Lüders [37,38], the postmeasurement state is

$$\rho^{m} \to \left(\sum_{m=0}^{m=j} |m\rangle\langle m|\right) \rho \left(\sum_{m=0}^{m=j} |m\rangle\langle m|\right) - \left(\sum_{m=-j}^{m=-1} |m\rangle\langle m|\right) \times \rho \left(\sum_{m=-j}^{m=-1} |m\rangle\langle m|\right). \tag{8}$$

In related works, Brukner et al. [39,40] argued that a similar type of coarse-grained measurement makes the system appear more classical and termed such a measurement "fuzzy." Again, in Fig. 2(f) we show the behavior of the LGI for different values of N. For N > 20 the violation disappears, even in the noisefree case, as a direct consequence of the reduced quantum invasiveness of the measurement: this is a clear illustration that the nature of the LGI's sensitivity is directly related to how invasive the quantum-mechanical measurements are on the dynamics of the system. Note that Budroni et al. [21] and Fritz [30] characterize the Lüders example as being equivalent to a two-level system. However, here we prepare the ensemble in a state which is not an eigenstate of the subspace binning and evolve under a Hamiltonian which does not respect the subspace binning of the measurement, leading to a weaker violation as N increases.

In addition, intriguingly, there are two examples of nonmonotonic violations with this scheme. In Fig. 3(f) we see that the violation has a minimum around N=8 and an increase at N = 9, until decreasing again for larger N. Similarly, in Fig. 4(f) we see that, between N = 5 and N = 8, the maximum of the violation is slightly enhanced over that seen with the noise-free result by individual dissipation and dephasing. Both of these unique features, not seen in other schemes, may be attributable to the fuzzy nature of this measurement; we can only observe violations of the LGI when the state of the system has significant coherence between the  $m \ge 0$ subspace and the m < 0 subspace. In the presence of noise, while coherence is reduced overall, it is possible for both dephasing and dissipation to induce a faster evolution towards states near m = 0, giving rise to the noise-enhanced features we see here. In future work it may be useful to explore this feature further and see if similar features arise in the quantum-witness form of the LGI.

# IV. MACROSCOPICITY

Finally, to understand whether the differing protocols really reflect the macroscopic nature of the ensemble, we adopt Leggett's "extensive difference" measure [3,41]:

$$\Delta \equiv \mathbb{E}_{+} - \mathbb{E}_{-},\tag{9}$$

where  $\mathbb{E}_{\pm} = \langle \psi_{\pm} | J_z | \psi_{\pm} \rangle$  is the expectation value of our chosen extensive variable  $J_z$  in either of the two classical states  $|\psi_{\pm}\rangle$  that are revealed by a particular measurement scheme. Here,  $Q = |\psi_{+}\rangle\langle\psi_{+}| - |\psi_{-}\rangle\langle\psi_{-}|$ , and so  $\Delta = \text{Tr}[QJ_z]$ . In addition, Fig. 1 provides a visual depiction of  $|\psi_{\pm}\rangle$ :  $\Delta_{\text{av}}$  (see below), for example, can be thought of as the difference

of the center of mass (in the vertical direction) of the two colored regions. Violation of the LGI is evidence of quantum coherence between  $|\psi_{+}\rangle$  and  $|\psi_{-}\rangle$ . However, for our chosen binning schemes, each of these states is a manifold with an internal structure, and hence an indefinite value for  $J_z$ ; thus, it is not immediately obvious how we should calculate the correct  $\Delta$  that applies in each case. One possibility that we consider here is to look at the possible distributions over said internal structure. As such, we define  $\Delta_{\text{best}}$ ,  $\Delta_{\text{worst}}$ ,  $\Delta_{\text{av}}$ as the largest, smallest, and average measures, respectively. The average measure corresponds to a uniform weighting over the internal energy levels. We will not treat protocol (e) because it does not define only two classical states for the measurement outcomes. Furthermore, scheme (f) will not be explicitly discussed because it is equivalent to scheme (a) vis-à-vis macroscopicity. The results we define below are plotted in Fig. 5.

#### A. Best case for macroscopicity

By inspecting Fig. 1, one can see that for schemes (a), (b), (d), one has  $\Delta_{\text{best}} = N$ . Protocol (c) can also reach this behavior when N is odd; otherwise, there is a small correction to  $\Delta_{\text{best}}^{\text{even}} = N - 1$ .

#### B. Average case for macroscopicity

We use

$$\Delta_{\rm av} \equiv \left\{ \frac{1}{M_+} \sum_{m \in |\psi_+\rangle} - \frac{1}{M_-} \sum_{m \in |\psi_-\rangle} \right\} \langle m | J_z | m \rangle, \qquad (10)$$

where the sums run over the  $M_{\pm}$  eigenstates of  $J_z$  in the  $|\psi_{\pm}\rangle$  manifold. The relation  $\langle m|J_z|m\rangle=m-\frac{N}{2}$  reveals

$$\Delta_{\text{av}}^{(a)} = \begin{cases} \frac{1}{2}(N+1) & N \text{ odd} \\ \frac{1}{2}N & N \text{ even,} \end{cases}$$
 (11)

$$\Delta_{\text{av}}^{(b)} = \frac{1}{2}(N+1),\tag{12}$$

$$\Delta_{\text{av}}^{(c)} = \begin{cases} 1 & N \text{ odd} \\ 0 & N \text{ even,} \end{cases}$$
 (13)

$$\Delta_{\text{av}}^{(d)} = N. \tag{14}$$

It is interesting to note that (c) has the worst average performance, with an extensive difference which is either null or unity. So increasing the size of the ensemble would not show higher degrees of macroscopicity (on average) in this case.

### C. Worst case for macroscopicity

As is often true, the most important quantities are in the worst-case scenarios. Schemes (a) and (b) have a worst-case extensive difference of  $\Delta_{\text{worst}}^{(a)} = \Delta_{\text{worst}}^{(b)} = 1$ : we cannot exclude the possibility that coherence existed only between neighboring states on the  $J_z$  ladder. Protocol (c) is even worse:  $\Delta_{\text{worst}}^{(c)} = 0$  for N > 1, since we may have coherence only between degenerate manifolds. For scheme (d), however, we cannot deny coherence with extensive difference  $\Delta_{\text{worst}}^{(d)} = N$ , which is potentially *macroscopically distinct* as  $N \to \infty$ .

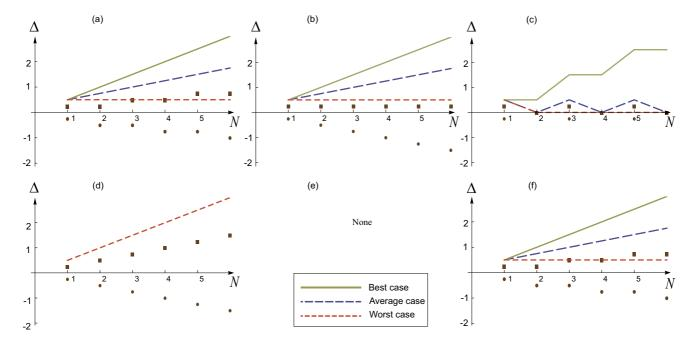


FIG. 5. The best case (green solid line), worst case (red dashed), and linear average (blue dashed) disconnectivites of each measurement scheme. The expectation values of the different manifolds contributing to the the average case are shown as well, with filled squares for the + manifold, and circles for the - manifold. Here, the different schemes are (a) VN centrally binned, (b) VN single-state binned, (c) VN parity binned, (d) VN extreme-state binned, (e) VN normalized  $J_z$  measurement (omitted), and (f) Lüders centrally binned.

Moreover, superpositions in this two-dimensional subspace are clearly highly entangled when viewed as superpositions in the  $2^N$ -dimensional Hilbert space of the individual qubits: e.g.,  $|\psi\rangle = \alpha |00 \cdots 0\rangle + \beta |11 \cdots 1\rangle$ .

## V. EXPERIMENTAL REALIZATIONS

As mentioned in the introduction, there is a great range of experimental systems with which it would be feasible to test the results we have discussed in this work. As we have shown, the requirements in terms of noise are modest, as the maxima of the LGI violation tend to occur at very short times. We discuss some approaches to how to perform the measurements in Appendix B.

For typical ensembles of flux qubits, with frequencies in the range of GHz, coherence times of between 1 and  $40 \,\mu s$  for single qubits [32,42–44] have been observed. For an ensemble of 6 qubits coupled to a three-dimensional (3D) resonator, a coherence time of 2–8  $\mu s$  was observed [5]. So far ensembles of 20 qubits have been fabricated [45], but ensembles of up to 5000 qubits, coupled to a common cavity for readout, seem feasible [46]. In addition, because each flux qubit itself can arguably be considered macroscopic in nature, a large ensemble of similar devices would be more macroscopic than many other possible realizations.

Other possible systems with which to observe macroscopic LGI violations include atomic-spin ensembles. Such ensembles can be coupled to superconducting resonator cavities, superconducting quantum interference devices (SQUIDs), or even ancilla flux qubits, for manipulation and readout purposes. For example, very recently, Bushev *et al.* [47] revealed the electron spin resonance spectroscopy of a spin-cavity system by coupling Er<sup>3+</sup> doped Y<sub>2</sub>SiO<sub>5</sub> crystal with a

high-Q superconducting resonator. They were able to couple approximately  $10^{15}$  spins to the resonator. With varying combinations of doping and temperature, a coherence time of 20 ms has reportedly been achieved [48].

Similarly, for Al<sub>2</sub>O<sub>3</sub> crystal doped with Cr<sup>3+</sup>, Schuster *et al.* [49] coupled approximately 10<sup>13</sup> spins to a cavity. Similar setups can also be engineered by using NV centers in diamond, with a nitrogen density of 10<sup>15</sup> cm<sup>-3</sup> and an NV center density 10<sup>12</sup> cm<sup>-3</sup>. The coherence time was observed to be up to 0.6 s at 77 K and 3.3 ms at room temperature [50]. Very recently, Tyryshkin *et al.* [51] reported a maximum coherence of up to 2 s by using silicon doped with a 50 ppm concentration of its isotope <sup>29</sup>Si. With rapid developments in fabrication, coherent control, and measurement [52] of these spin-based systems, it seems possible that the Leggett-Garg violations and the concepts of macroscopicity can be tested in the near future with such large ensembles.

## VI. DISCUSSION

Our results suggest that, in designing experiments for observing LGI violations with large ensembles of qubits, one must choose between observing a robust large violation, like with protocol (a), or a harder but more macroscopic measurement, with an extreme-state measurement, as in scheme (d). In this way our results begin to show how an experimentalist, tasked with demonstrating a superposition of macroscopically distinct states in the laboratory, might go about exploiting the trade-offs between the degree of macroscopicity and constraints on time and the nature of the measurement process in qubit ensembles (both naturally occurring and engineered). Due to the ubiquitous and unavoidable nature of noise in such

ensembles, the conclusions we draw concerning the optimal measurement protocol become all the more relevant.

Lastly, given the realistic parameters we used in our model, we predict that a violation of the Leggett-Garg inequality in an ensemble of between  $N=10^8$  and  $10^{13}$  NV centers, or several thousand flux qubits, should be possible in the near future. Readout times of flux qubits have been performed on the timescale of 140 ns with 99.8% fidelity [53], which can be improved with alternative measurement techniques [54] (see Appendix B). Because of the robustness to noise, scheme (a) is our recommendation. However, a more ambitious experiment using protocol (d) should also be possible in some systems, as long as the collective and individual qubit dissipation rates could be reduced. Then, coherence between states of unprecedented macroscopic distinctness could be possible.

#### **ACKNOWLEDGMENTS**

We thank Clive Emary and Yuichiro Matsuzaki for helpful feedback. This work is partially supported by the RIKEN iTHES Project, the MURI Center for Dynamic Magneto-Optics via the AFOSR award number FA9550-14-1-0040, the IMPACT program of JST, and a Grant-in-Aid for Scientific Research (A). N.L. is partially supported by the FY2015 Incentive Research Project. A.F.K. acknowledges support from a JSPS Postdoctoral Fellowship for Overseas Researchers. G.C.K. was supported by the Royal Commission for the Exhibition of 1851. K.D. was supported by the RIKEN-IPA program. F.N. and N.L. acknowledge the support of a grant from the John Templeton Foundation.

#### APPENDIX A: ANALYTICAL RESULTS

In this Appendix, we derive expressions for the LG parameter K for our measurement schemes. We begin by rewriting the correlation functions in K as sums of matrix elements for the time-evolution operator, then calculate these matrix elements for the Hamiltonian of our system, and finally perform further simplifications, where possible, for the different measurement schemes. Note that, in the following, we set  $\hbar=1$  for notational simplicity.

### 1. Correlation functions

We consider the LG parameter from Eq. (1), repeated here for convenience,

$$K = C_{21} + C_{32} - C_{31}. (A1)$$

Here, the correlation functions are

$$C_{ba} = \langle Q(t_b)Q(t_a)\rangle, \tag{A2}$$

where  $t_b > t_a$  and Q is a measurement result that can take the values  $\pm 1$ , apart from the normalized  $J_z$  measurement, where Q takes values in the range  $\{-1,1\}$ .

We treat our ensemble of N qubits as a large spin of magnitude  $j = \frac{N}{2}$ . Starting in the state  $\rho(0) = |j\rangle\langle j|$  (we are only writing the quantum number m in the kets here), performing measurements with results  $q_m$  and projection operators  $\Pi_m = |m\rangle\langle m|$ , and writing the time evolution between measurements in Eq. (6) as a unitary evolution,

$$\rho(t) = \mathcal{U}(t - t_0)\rho(t_0) \equiv U(t, t_0)\rho(t_0)U^{\dagger}(t, t_0), \text{ we obtain}$$

$$\langle Q(t_b)Q(t_a)\rangle = \sum_{n,m} q_n q_m \text{tr}[\Pi_m U(t_b, t_a)\Pi_n U(t_a, 0)\rho(0)$$

$$\times U^{\dagger}(t_a, 0)\Pi_n U^{\dagger}(t_b, t_a)\Pi_m]$$

$$= \sum_{n,m} q_n q_m \langle m|U(t_b, t_a)|n\rangle \langle n|U(t_a, 0)|j\rangle \langle j|$$

$$\times U^{\dagger}(t_a, 0)|n\rangle \langle n|U^{\dagger}(t_b, t_a)|m\rangle$$

$$=\sum_{n,m}q_nq_m|\langle m|U(t_b,t_a)|n\rangle|^2|\langle n|U(t_a,0)|j\rangle|^2,$$

(A3)

where we used  $\langle a|O|b\rangle = \langle b|O^{\dagger}|a\rangle^{\dagger}$  in the last step.

We consider the case  $t_1 = 0$ ,  $t_2 = \tau$ , and  $t_3 = 2\tau$ . Then, with the abbreviated notation  $U(t,t_0) = U(t-t_0)$ , we obtain from Eq. (A3) the three correlation functions

$$C_{21} = q_j \sum_{m} q_m |\langle m|U(\tau)|j\rangle|^2, \tag{A4}$$

$$C_{31} = q_j \sum_{m} q_m |\langle m|U(2\tau)|j\rangle|^2, \tag{A5}$$

$$C_{32} = \sum_{n,m} q_n q_m |\langle m|U(\tau)|n\rangle|^2 |\langle n|U(\tau)|j\rangle|^2.$$
 (A6)

Depending on the choice of  $q_m$  and  $\tau$ , these expressions may be simplified further.

### 2. Matrix elements

From Eq. (2), we have that our giant spin evolves under the Hamiltonian

$$H = \Omega J_x, \tag{A7}$$

and the time evolution operator is thus

$$U(\tau) = \exp\left(-iJ_x\Omega\tau\right),\tag{A8}$$

which represents a rotation of the spin. The matrix elements for general spin rotations, parametrized by the Euler angles  $\alpha$ ,  $\beta$ ,  $\gamma$ , is given by the Wigner *D* matrix [55],

$$\begin{split} D_{m,m'}^{(j)}(\alpha,\beta,\gamma) &= \langle j,m'|e^{-iJ_z\alpha}e^{-iJ_y\beta}e^{-iJ_z\gamma}|j,m\rangle \\ &= e^{-i(m'\alpha+m\gamma)}\langle j,m'|e^{-iJ_y\beta}|j,m\rangle \\ &= e^{-i(m'\alpha+m\gamma)}d_{m,m'}^{(j)}(\beta), \end{split} \tag{A9}$$

where the small d matrix is

$$d_{m,m'}^{(j)}(\beta) = \sum_{k} (-1)^{k-m+m'} \times \frac{\sqrt{(j+m)!(j-m)!(j+m')!(j-m')!}}{(j+m-k)!k!(j-k-m')!(k-m+m')!} \times \left[\cos\left(\frac{\beta}{2}\right)\right]^{2j-2k+m-m'} \left[\sin\left(\frac{\beta}{2}\right)\right]^{2k-m+m'}.$$
(A10)

Here, the sum is over all k such that none of the factorials in the denominator are evaluated for negative numbers.

In our case, we have a rotation around the x axis by an angle  $\Omega \tau$ . This can be decomposed into rotations around the z axis and a rotation around the y axis by the same angle  $\Omega \tau$ . Since we only need the absolute-value squared of the matrix element  $D_{m,m'}^{(j)}(\alpha,\beta,\gamma)$  to calculate the correlation functions, it suffices to evaluate

$$\begin{aligned} |\langle m | \exp(-iJ_{x}\Omega\tau) | n \rangle|^{2} \\ &= |d_{n,m}^{(j)}(\Omega\tau)|^{2} \\ &= \left| \sum_{k} (-1)^{k} \frac{\sqrt{(j+n)!(j-n)!(j+m)!(j-m)!}}{(j+n-k)!k!(j-k-m)!(k-n+m)!} \right|^{2} \\ &\times \left[ \cos\left(\frac{\Omega\tau}{2}\right) \right]^{2j-2k+n-m} \left[ \sin\left(\frac{\Omega\tau}{2}\right) \right]^{2k-n+m} \end{aligned}$$
(A11)

The sum over k simplifies to fewer terms in a few special cases, where n and/or m equals  $\pm j$ . Some of these cases are relevant for the different measurement schemes we consider, so we calculate them below. However, first of all, we note the restrictions on k in the general expression above: from the terms in the denominator we derive the conditions  $k \le j + n$ ,  $k \ge 0$ ,  $k \le j - m$ , and  $k \ge n - m$ , which means that the sum goes over all k in the interval  $\max(0, n - m) \le k \le \min(j - m, j + n)$ .

For the case n = j, the restrictions on k mean that only k = j - m contributes to the sum. We obtain

$$|\langle m | \exp(-iJ_x\Omega\tau) | j \rangle|^2 = \binom{2j}{j+m} \left[ \cos\left(\frac{\Omega\tau}{2}\right) \right]^{2(j+m)} \times \left[ \sin\left(\frac{\Omega\tau}{2}\right) \right]^{2(j-m)}, \quad (A12)$$

where we used  $\binom{a}{b} = a!/[b!(a-b)!]$ .

From the above, we can immediately compute the evenmore-special cases  $n = j, m = \pm j$ :

$$|\langle j|\exp(-iJ_x\Omega\tau)|j\rangle|^2 = \left[\cos\left(\frac{\Omega\tau}{2}\right)\right]^{4j}, \quad (A13)$$
$$|\langle -j|\exp(-iJ_x\Omega\tau)|j\rangle|^2 = \left[\sin\left(\frac{\Omega\tau}{2}\right)\right]^{4j}. \quad (A14)$$

Finally, we also consider the case n = -j, for which we see that only k = 0 contributes to the sum. We thus get

$$|\langle m|\exp(-iJ_x\Omega\tau)|-j\rangle|^2 = \binom{2j}{j+m} \left[\cos\left(\frac{\Omega\tau}{2}\right)\right]^{2(j-m)} \times \left[\sin\left(\frac{\Omega\tau}{2}\right)\right]^{2(j+m)}, \quad (A15)$$

and in the more-specialized cases with  $m = \pm j$ , the result is

$$|\langle j|\exp(-iJ_x\Omega\tau)|-j\rangle|^2 = \left[\sin\left(\frac{\Omega\tau}{2}\right)\right]^{4j}, \quad (A16)$$
$$|\langle -j|\exp(-iJ_x\Omega\tau)|-j\rangle|^2 = \left[\cos\left(\frac{\Omega\tau}{2}\right)\right]^{4j}. \quad (A17)$$

#### 3. Evaluating K for the different measurement schemes

#### a. von Neumann centrally binned

For this scheme, we use  $q_{m\geqslant 0}=+1$  and  $q_{m<0}=-1$ . In this case, inserting the matrix elements calculated in Sec. A 2 into Eqs. (A4)–(A6) gives

$$C_{21} = \sum_{m} q_{m} \binom{2j}{j+m} \left[ \cos \left( \frac{\Omega \tau}{2} \right) \right]^{2(j+m)} \left[ \sin \left( \frac{\Omega \tau}{2} \right) \right]^{2(j-m)},$$
(A18)
$$C_{31} = \sum_{m} q_{m} \binom{2j}{j+m} \left[ \cos (\Omega \tau) \right]^{2(j+m)} \left[ \sin (\Omega \tau) \right]^{2(j-m)},$$
(A19)
$$C_{32} = \sum_{n,m} q_{n} q_{m} \binom{2j}{j+n} \left[ \cos \left( \frac{\Omega \tau}{2} \right) \right]^{2(j+n)} \left[ \sin \left( \frac{\Omega \tau}{2} \right) \right]^{2(j-n)}$$

$$\times \begin{vmatrix} \sum_{k=\max(0,n-m)}^{\min(j-m,j+n)} (-1)^{k} \frac{\sqrt{(j+n)!(j-n)!(j+m)!(j-m)!}}{(j+n-k)!k!(j-k-m)!(k-n+m)!} \\ \times \left[ \cos \left( \frac{\Omega \tau}{2} \right) \right]^{2j-2k+n-m} \left[ \sin \left( \frac{\Omega \tau}{2} \right) \right]^{2k-n+m} \end{vmatrix}^{2}.$$
(A20)

and the Leggett-Garg parameter K is thus

$$K = \sum_{m} q_{m} {2j \choose j+m} \left\{ \left[ \cos \left( \frac{\Omega \tau}{2} \right) \right]^{2(j+m)} \left[ \sin \left( \frac{\Omega \tau}{2} \right) \right]^{2(j-m)} \right.$$

$$\times \left( 1 + \sum_{n} q_{n} \left| \sum_{k=\max(0,m-n)}^{\min(j-n,j+m)} (-1)^{k} \frac{\sqrt{(j+m)!(j-m)!(j+n)!(j-n)!}}{(j+m-k)!k!(j-k-n)!(k-m+n)!} \right.$$

$$\times \left[ \cos \left( \frac{\Omega \tau}{2} \right) \right]^{2j-2k+m-n} \left[ \sin \left( \frac{\Omega \tau}{2} \right) \right]^{2k-m+n} \right|^{2} \right) - \left[ \cos (\Omega \tau) \right]^{2(j+m)} \left[ \sin (\Omega \tau) \right]^{2(j-m)} \right\}. \tag{A21}$$

The value of K is plotted as a function of  $\Omega \tau$  in Fig. 2(a). The maximum for K seems to be reached around  $\Omega \tau = \pi/4$ . Plugging this value into Eq. (A22) unfortunately does not give any significant simplifications.

# b. von Neumann single-state binning

This measurement scheme, where  $q_m = 1 - 2\delta_{m,-j}$ , was used by Budroni and Emary [21]. The formula we have for K in Eq. (A22) applies here too and is used to plot K as

a function of  $\Omega \tau$  for this scheme in Fig. 2(b). In this case, the maximum is reached around  $\Omega \tau = \pi/2$ , which allows for some simplifications. Furthermore, this form of  $q_m$  allows one to simplify all the sums using the resolution of identity, and in the end one only needs the matrix elements where n and m are  $\pm j$ . As shown in the Appendix of Ref. [21], this leads to a simple analytical formula for the maximum value of K for large spins:

$$K_{\text{max}} = 3 - \sqrt{\frac{2}{\pi j}},\tag{A22}$$

which approaches three when  $j \to \infty$ .

#### c. von Neumann parity binning

For parity binning, we use  $q_m = +1$  for  $m = j, j - 2, j - 4, \ldots$  and  $q_m = -1$  for  $m = j - 1, j - 3, j - 5, \ldots$  The result from Eq. (A22) applies for this scheme as well and is used to plot K as a function of  $\Omega \tau$  in Fig. 2(c). The maximum for K seems to be reached close to  $\Omega \tau = 0$  for large N. Even if we can expand the trigonometric parts of K around this point, the large sums still remain and further analytical simplifications remain out of reach.

#### d. von Neumann extreme-state binning

In this scheme, all runs of the experiment resulting in  $m \neq \pm j$  are discarded. The remaining cases are assigned the measurement results  $q_j = +1$ ,  $q_{-j} = -1$ . This considerably simplifies the sums in Eqs. (A4)–(A6). By using the matrix elements calculated in the previous section, we obtain

$$C_{21} = q_j \sum_{m} q_m |\langle m|U(\tau)|j\rangle|^2$$

$$= |\langle j|U(\tau)|j\rangle|^2 - |\langle -j|U(\tau)|j\rangle|^2$$

$$= \left[\cos\left(\frac{\Omega\tau}{2}\right)\right]^{4j} - \left[\sin\left(\frac{\Omega\tau}{2}\right)\right]^{4j}. \quad (A23)$$

 $C_{31}$  is simply  $C_{21}$  with  $\tau$  replaced by  $2\tau$ :

$$C_{31} = [\cos(\Omega \tau)]^{4j} - [\sin(\Omega \tau)]^{4j}.$$
 (A24)

The calculation for  $C_{32}$  is similar to that for  $C_{21}$  and gives

$$C_{32} = \left[\cos\left(\frac{\Omega\tau}{2}\right)\right]^{8j} - \left[\sin\left(\frac{\Omega\tau}{2}\right)\right]^{8j}.$$
 (A25)

Thus, the Leggett-Garg parameter K becomes

$$K = \left[\cos\left(\frac{\Omega\tau}{2}\right)\right]^{4j} - \left[\sin\left(\frac{\Omega\tau}{2}\right)\right]^{4j} + \left[\cos\left(\frac{\Omega\tau}{2}\right)\right]^{8j} - \left[\sin\left(\frac{\Omega\tau}{2}\right)\right]^{8j} - \left[\cos\left(\Omega\tau\right)\right]^{4j} + \left[\sin\left(\Omega\tau\right)\right]^{4j}. \tag{A26}$$

The value of K is plotted as a function of  $\Omega \tau$  for this scheme in Fig. 2(d). We note that, as N increases, the maximum of K decreases and occurs close to  $\Omega \tau = 0$ . To find the asymptotic behavior of  $K_{\max}$ , we can try to expand K for small values of  $\Omega \tau$ . However, the terms of order 2n in  $\Omega \tau$  in that expansion have coefficients proportional to  $j^n$ , which prevents us from

finding an approximate asymptote when  $j \to \infty$ . Fortunately, the simple formula for K allows for numerical investigations for very large j, which indicate that  $K_{\text{max}} \to 1.055$  in the limit of many qubits.

# e. von Neumann normalized $J_z$ measurement

For the normalized  $J_z$  measurement, we use  $q_m = m/j$ . Just like for the VN single-state-binning scheme and the parity-binning scheme, we can use Eq. (A22) with the new definition of  $q_m$ . The value of K is plotted as a function of  $\Omega \tau$  in Fig. 2(e). The maximum for K seems to be reached somewhere between  $\Omega \tau = \pi/8$  and  $\Omega \tau = \pi/4$  for large N. Further analytical simplifications to find the asymptotic behavior of  $K_{\max}$  are not possible here.

### f. Dichotomic measurement with the Lüders state-update rule

This scheme is different from the rest in that the system is not projected onto a single-spin eigenstate after a measurement but onto a large superposition of spin eigenstates [see Eq. (8)]. Thus, if we calculate the correlation functions as in Eq. (A3), we are left with a large number of sums, which are not amenable to analytical simplifications.

#### APPENDIX B: CAVITY-BASED MEASUREMENTS

One of the advantages of the large ensembles of flux qubits or spin ensembles we outlined in Sec. V is that the collective large-spin degree of freedom can be read out with a range of well-developed techniques typically used for the purposes of quantum information protocols or quantum simulation. For example, one may couple the ensemble to a common microwave transmission-line cavity mode [53,54], leading to a dispersive interaction between the ensemble and measurement-cavity system, similar to that derived for a large spin in Ref. [56].

However, this is not ideal for our purposes, because the dispersive interaction term is only the lowest order in perturbation theory, and higher-order terms would constitute an invasive or clumsy measurement of the cavity onto the ensemble, which we wish to avoid. One should also note that, in making the dispersive transformation discussed in Ref. [56], the ensemble's collective interaction with the cavity creates an additional spin-spin coupling term, mediated by virtual-excitation exchange with the cavity, which gives rise to a spin squeezing  $J_+J_-$  term in the large-spin basis. This, along with a cavity-induced superradiant decay of the large spin, similar to the collective dissipation term  $\Gamma_L$  we used in the examples earlier, constitutes an additional unwanted backaction during the measurement process.

If one wished to proceed with this approach in any case, one could probe the cavity with a weak field at a single frequency and thus check whether the ensemble is in just one state, or not that state, directly realizing a hybrid of scheme (b) with the Lüders postmeasurement rule, as in scheme (f). Alternatively, one can observe the quadrature phase shift of the cavity field, whose phase and magnitude depend on the  $J_z$  value of the ensemble. Both approaches may become more difficult as N is increased, however, as the signal to noise (SNR) ratio diminishes (the quadrature displacements of each

possible outcome become difficult to distinguish). This would require a decrease in the cavity broadening as *N* increases to maintain the same SNR. However, this is further restricted because both approaches require a readout of the cavity faster than the ensemble decay time, and without overly populating the cavity itself, the combination of which limits how small the cavity broadening can be.

As an alternative to this dispersive-readout approach one could engineer a time-dependent longitudinal coupling to the cavity and realize fast measurement of the ensemble without either undue disturbance, unwanted spin-spin couplings, or collective superradiance [54]. In addition, the speed of the normal dispersive readout scheme is limited by the perturbative nature of the dispersive interaction; as mentioned above, if the coupling is made stronger, or the number of photons in the cavity is too high, for example, higher-order contributions can lead to unwanted excitation exchange between cavity and ensemble, lessening the impact of the observation of any violation of the LGI. In this longitudinal scheme (see

Ref. [54] for details of the single-spin case), when applied to a multilevel system one must look at *both* the direction of the cavity quadrature displacement and the amplitude of that displacement to distinguish the different sublevels of the large spin. In addition, one must decrease the cavity dissipation as *N* is increased. However, in this case, one can *a priori* perform faster readout, and thus this is less of a concern. Thus, we conclude that, despite the engineering difficulties associated with generating a longitudinal time-dependant coupling, this approach to measuring the ensemble seems superior for our purposes than the normal dispersive approach.

While the above approaches may work well for an ensemble of flux qubits, for NV centers an alternative measurement scheme involves coupling the ensemble to a large SQUID or flux qubit [57,58], where large dispersive coupling arises naturally [59,60], not as an approximation to a full transverse coupling, thus circumventing the issue of unwanted backaction and large collective decay.

- E. Schrödinger, Die gegenwärtige situation in der quantenmechanik, Naturwissenschaften 23, 823 (1935).
- [2] J. S. Bell, On the Einstein Podolsky Rosen paradox, Physics 1, 195 (1964).
- [3] A. J. Leggett and A. Garg, Quantum Mechanics Versus Macroscopic Realism: Is the Flux There When Nobody Looks?, Phys. Rev. Lett. 54, 857 (1985).
- [4] C. Emary, N. Lambert, and F. Nori, Leggett-Garg inequalities, Rep. Prog. Phys. 77, 016001 (2014).
- [5] M. Stern, G. Catelani, Y. Kubo, C. Grezes, A. Bienfait, D. Vion, D. Esteve, and P. Bertet, Flux Qubits with Long Coherence Times for Hybrid Quantum Circuits, Phys. Rev. Lett. 113, 123601 (2014).
- [6] J. Q. You and F. Nori, Atomic physics and quantum optics using superconducting circuits, Nature (London) 474, 589 (2011).
- [7] J. M. Chow, L. DiCarlo, J. M. Gambetta, A. Nunnenkamp, L. S. Bishop, L. Frunzio, M. H. Devoret, S. M. Girvin, and R. J. Schoelkopf, Detecting highly entangled states with a joint qubit readout, Phys. Rev. A 81, 062325 (2010).
- [8] M. E. Goggin, M. P. Almeida, M. Barbieri, B. P. Lanyon, J. L. O'Brien, A. G. White, and G. J. Pryde, Violation of the Leggett-Garg inequality with weak measurements of photons, Proc. Natl. Acad. Sci. U.S.A. 108, 1256 (2011).
- [9] G. C. Knee, S. Simmons, E. M. Gauger, J. J. L. Morton, H. Riemann, N. V. Abrosimov, P. Becker, H.-J. Pohl, K. M. Itoh, M. L. W. Thewalt, G. A. D. Briggs, and S. C. Benjamin, Violation of a Leggett-Garg inequality with ideal non-invasive measurements, Nat. Commun. 3, 606 (2012).
- [10] A. Palacios-Laloy, F. Mallet, F. Nguyen, P. Bertet, D. Vion, D. Esteve, and A. N. Korotkov, Experimental violation of a Bell's inequality in time with weak measurement, Nat. Phys. 6, 442 (2010).
- [11] C. Robens, W. Alt, D. Meschede, C. Emary, and A. Alberti, Ideal Negative Measurements in Quantum Walks Disprove Theories Based on Classical Trajectories, Phys. Rev. X 5, 011003 (2015).

- [12] G.-Y. Chen, N. Lambert, C.-M. Li, Y.-N. Chen, and F. Nori, Delocalized single-photon Dicke states and the Leggett-Garg inequality in solid-state systems, Sci. Rep. 2, 869 (2012).
- [13] J. G. E. Harris, D. D. Awschalom, K. D. Maranowski, and A. C. Gossard, Fabrication and characterization of 100-nm-thick GaAs cantilevers, Rev. Sci. Instrum. 67, 3591 (1996).
- [14] P. Treutlein, D. Hunger, S. Camerer, T. W. Hänsch, and J. Reichel, Bose-Einstein Condensate Coupled to a Nanomechanical Resonator on an Atom Chip, Phys. Rev. Lett. 99, 140403 (2007).
- [15] J. C. Sankey, C. Yang, B. M. Zwickl, A. M. Jayich, and J. G. E. Harris, Strong and tunable nonlinear optomechanical coupling in a low-loss system, Nat. Phys. 6, 707 (2010).
- [16] N. Lambert, R. Johansson, and F. Nori, Macrorealism inequality for optoelectromechanical systems, Phys. Rev. B 84, 245421 (2011).
- [17] A. M. Jayich, J. C. Sankey, B. M. Zwickl, C. Yang, J. D. Thompson, S. M. Girvin, A. A. Clerk, F. Marquardt, and J. G. E. Harris, Dispersive optomechanics: a membrane inside a cavity, New J. Phys. 10, 095008 (2008).
- [18] Z.-L. Xiang, S. Ashhab, J. Q. You, and F. Nori, Hybrid quantum circuits: Superconducting circuits interacting with other quantum systems, Rev. Mod. Phys. 85, 623 (2013).
- [19] O. Viehmann, J. von Delft, and F. Marquardt, Superradiant Phase Transitions and the Standard Description of Circuit QED, Phys. Rev. Lett. 107, 113602 (2011).
- [20] C. Eichler and A. Wallraff, Controlling the dynamic range of a Josephson parametric amplifier, EPJ Quantum Technol. 1, 2 (2014).
- [21] C. Budroni and C. Emary, Temporal Quantum Correlations and Leggett-Garg Inequalities in Multilevel Systems, Phys. Rev. Lett. **113**, 050401 (2014).
- [22] V. V. Dodonov and A. V. Dodonov, QED effects in a cavity with a time-dependent thin semiconductor slab excited by laser pulses, J. Phys. B: At., Mol. Opt. Phys. 39, S749 (2006).
- [23] R. E. George, L. M. Robledo, O. J. E. Maroney, M. S. Blok, H. Bernien, M. L. Markham, D. J. Twitchen, J. J. L. Morton, G. A. D. Briggs, and R. Hanson, Opening up three quantum

- boxes causes classically undetectable wave function collapse, Proc. Natl. Acad. Sci. U.S.A. **110**, 3777 (2013).
- [24] C.-M. Li, N. Lambert, Y.-N. Chen, G.-Y. Chen, and F. Nori, Witnessing quantum coherence: from solid-state to biological systems, Sci. Rep. **2**, 885 (2012).
- [25] J. Kofler and Č. Brukner, Condition for macroscopic realism beyond the Leggett-Garg inequalities, Phys. Rev. A 87, 052115 (2013).
- [26] C. Budroni, G. Vitagliano, G. Colangelo, R. J. Sewell, O. Gühne, G. Tóth, and M. W. Mitchell, Quantum Nondemolition Measurement Enables Macroscopic Leggett-Garg Tests, Phys. Rev. Lett. 115, 200403 (2015).
- [27] These examples comprise a rich energy-level structure, and we assume here that two levels have been isolated well from the rest (for example, by applying a magnetic field), so that they are the only relevant states.
- [28] N. Lambert, C. Emary, Y.-N. Chen, and F. Nori, Distinguishing Quantum and Classical Transport Through Nanostructures, Phys. Rev. Lett. **105**, 176801 (2010).
- [29] C. Emary, N. Lambert, and F. Nori, Leggett-Garg inequality in electron interferometers, Phys. Rev. B 86, 235447 (2012).
- [30] T. Fritz, Quantum correlations in the temporal Clauser-Horne-Shimony-Holt (CHSH) scenario, New J. Phys. 12, 083055 (2010).
- [31] J. J. Halliwell, Leggett-Garg inequalities and no-signaling in time: A quasiprobability approach, Phys. Rev. A 93, 022123 (2016).
- [32] G. C. Knee, K. Kakuyanagi, M.-C. Yeh, Y. Matsuzaki, H. Toida, H. Yamaguchi, A. J. Leggett, and W. J. Munro, A strict experimental test of macroscopic realism in a superconducting flux qubit, arXiv:1601.03728.
- [33] J. R. Johansson, P. D. Nation, and F. Nori, QuTiP: An open-source Python framework for the dynamics of open quantum systems, Comput. Phys. Commun. 183, 1760 (2012).
- [34] J. R. Johansson, P. D. Nation, and F. Nori, QuTiP 2: A Python framework for the dynamics of open quantum systems, Comput. Phys. Commun. **184**, 1234 (2013).
- [35] R. H. Dicke, Coherence in spontaneous radiation processes, Phys. Rev. **93**, 99 (1954).
- [36] M. Gross and S. Haroche, Superradiance: An essay on the theory of collective spontaneous emission, Phys. Rep. **93**, 301 (1982).
- [37] G. Lüders, Über die zustandsänderung durch den meßprozeß, Ann. Phys. **8**, 322 (1951).
- [38] G. Lüders, Concerning the state-change due to the measurement process, Ann. Phys. (Berlin, Ger.) 15, 663 (2006).
- [39] J. Kofler and Č. Brukner, Classical World Arising Out of Quantum Physics Under the Restriction of Coarse-Grained Measurements, Phys. Rev. Lett. 99, 180403 (2007).
- [40] J. Kofler and C. Brukner, Conditions for Quantum Violation of Macroscopic Realism, Phys. Rev. Lett. 101, 090403 (2008).
- [41] A. J. Leggett, Macroscopic quantum systems and the quantum theory of measurement, Prog. Theor. Phys. Suppl. **69**, 80 (1980).
- [42] M. Steffen, S. Kumar, D. P. DiVincenzo, J. R. Rozen, G. A. Keefe, M. B. Rothwell, and M. B. Ketchen, High-Coherence Hybrid Superconducting Qubit, Phys. Rev. Lett. 105, 100502 (2010).

- [43] A. D. Córcoles, J. M. Chow, J. M. Gambetta, C. Rigetti, J. R. Rozen, G. A. Keefe, M. B. Rothwell, M. B. Ketchen, and M. Steffen, Protecting superconducting qubits from radiation, Appl. Phys. Lett. 99, 181906 (2011).
- [44] F. Yan, S. Gustavsson, A. Kamal, J. Birenbaum, A. P. P. Sears, D. Hover, T. J. Gudmundsen, J. L. Yoder, T. P. Orlando, J. Clarke, A. J. Kerman, and W. D. Oliver, The flux qubit revisited, arXiv:1508.06299.
- [45] P. Macha, G. Oelsner, J.-M. Reiner, M. Marthaler, S. Andre, G. Schon, U. Hubner, H.-G. Meyer, E. Ill'ichev, and A. V. Ustinov, Implementation of a quantum metamaterial using superconducting qubits, Nat. Commun. 5, 5146 (2014).
- [46] K. Kakuyanagi, Y. Matsuzaki, C. Deprez, H. Toida, K. Semba, H. Yamaguchi, W. J. Munro, and S. Saito, Observation of collective coupling between an engineered ensemble of macroscopic artificial atoms and a superconducting resonator, arXiv:1606.04222.
- [47] P. Bushev, A. K. Feofanov, H. Rotzinger, I. Protopopov, J. H. Cole, C. M. Wilson, G. Fischer, A. Lukashenko, and A. V. Ustinov, Ultralow-power spectroscopy of a rare-earth spin ensemble using a superconducting resonator, Phys. Rev. B 84, 060501 (2011).
- [48] T. Böttger, C. W. Thiel, Y. Sun, and R. L. Cone, Optical decoherence and spectral diffusion at  $1.5 \,\mu m$  in  $Er^{3+}: Y_2SiO_5$  versus magnetic field, temperature, and  $Er^{3+}$  concentration, Phys. Rev. B **73**, 075101 (2006).
- [49] D. I. Schuster, A. P. Sears, E. Ginossar, L. Di Carlo, L. Frunzio, J. J. L. Morton, H. Wu, G. A. D. Briggs, B. B. Buckley, D. D. Awschalom, and R. J. Schoelkopf, High-Cooperativity Coupling of Electron-Spin Ensembles to Superconducting Cavities, Phys. Rev. Lett. 105, 140501 (2010).
- [50] N. Bar-Gill, L. M. Pham, A. Jarmola, D. Budker, and R. L. Walsworth, Solid-state electronic spin coherence time approaching one second, Nat. Commun. 4, 1743 (2013).
- [51] A. M. Tyryshkin, S. Tojo, J. J. L. Morton, H. Riemann, N. V. Abrosimov, P. Becker, H.-J. Pohl, T. Schenkel, M. L W. Thewalt, K. M. Itoh, and S. A. Lyon, Electron spin coherence exceeding seconds in high purity silicon, Nat. Mater. 11, 143 (2011).
- [52] A. Bienfait, J. J. Pla, Y. Kubo, M. Stern, X. Zhou, C. C. Lo, C. D. Weis, T. Schenkel, M. L. W. Thewalt, D. Vion, D. Esteve, B. Julsgaard, K. Mølmer, J. J. L. Morton, and P. Bertet, Reaching the quantum limit of sensitivity in electron spin resonance, Nat. Nanotechnol. 11, 253 (2016).
- [53] E. Jeffrey, D. Sank, J. Y. Mutus, T. C. White, J. Kelly, R. Barends, Y. Chen, Z. Chen, B. Chiaro, A. Dunsworth, A. Megrant, P. J. J. O'Malley, C. Neill, P. Roushan, A. Vainsencher, J. Wenner, A. N. Cleland, and J. M. Martinis, Fast Accurate State Measurement with Superconducting Qubits, Phys. Rev. Lett. 112, 190504 (2014).
- [54] N. Didier, J. Bourassa, and A. Blais, Fast Quantum Nondemolition Readout by Parametric Modulation of Longitudinal Qubit-Oscillator Interaction, Phys. Rev. Lett. 115, 203601 (2015).
- [55] J. J. Sakurai, *Modern Quantum Mechanics* (Addison-Wesley Publishing Company, Inc., Reading, MA, 1994).
- [56] S. D. Bennett, N. Y. Yao, J. Otterbach, P. Zoller, P. Rabl, and M. D. Lukin, Phonon-Induced Spin-Spin Interactions in Diamond Nanostructures: Application to Spin Squeezing, Phys. Rev. Lett. 110, 156402 (2013).
- [57] X. Zhu, S. Saito, A. Kemp, K. Kakuyanagi, S.-I. Karimoto, H. Nakano, W. J. Munro, Y. Tokura, M. S. Everitt, K. Nemoto,

- M. Kasu, N. Mizuochi, and K. Semba, Coherent coupling of a superconducting flux qubit to an electron spin ensemble in diamond, Nature (London) **478**, 221 (2011).
- [58] Y. Kubo, C. Grezes, A. Dewes, T. Umeda, J. Isoya, H. Sumiya, N. Morishita, H. Abe, S. Onoda, T. Ohshima, V. Jacques, A. Dréau, J.-F. Roch, I. Diniz, A. Auffeves, D. Vion, D. Esteve, and P. Bertet, Hybrid Quantum Circuit with a Superconducting Qubit Coupled to a Spin Ensemble, Phys. Rev. Lett. 107, 220501 (2011).
- [59] H. Toida, Y. Matsuzaki, K. Kakuyanagi, X. Zhu, W. J. Munro, K. Nemoto, H. Yamaguchi, and S. Saito, Electron paramagnetic resonance spectroscopy using a direct current-SQUID magnetometer directly coupled to an electron spin ensemble, Appl. Phys. Lett. 108, 052601 (2016).
- [60] T. Tanaka, P. Knott, Y. Matsuzaki, S. Dooley, H. Yamaguchi, W. J. Munro, and S. Saito, Proposed Robust Entanglement-Based Magnetic-Field Sensor Beyond the Standard Quantum Limit, Phys. Rev. Lett. 115, 170801 (2015).